
# In Honor Of Our **Mentors And Leaders**





In Loving Memory Of Muriel Jean Durham "Granny" May 28, 1927 - December 3, 2022



Taos County Fair
August 24-27, 2023
Juan I. Gonzales Memorial

TAOS COUNTY AGRICULTURAL CENTER

www.taoscountyfair.com

#### **2023 TAOS COUNTY FAIR**

#### **CALENDAR OF EVENTS**

#### **THURSDAY, AUGUST 24th**

8am - 7pm Entry of Arts & Crafts

8am - 7pm Entry of Wood Crafts

8am - 7pm Entry of Canned & Baked Goods

8am - 7pm Entry of Quilts, Clothing, Sewing & Needlecrafts

8am - 7pm Entry of Flowers, Fruits and Vegetables

8am - 7pm Entry of All 4-H Indoor Exhibits

5pm - 8pm Entry of All Poultry and Rabbits (Open Division & 4-H Division)

#### FRIDAY, AUGUST 25th

7am - 10am Entry of 4-H Baked Goods

7am - 12pm Entry of Baked Goods and Non-Perishable Items

7am - 10am Entry of Quilts, Clothing, Sewing & Needlecraft

7am - 12pm Entry of Arts and Crafts

7am - 6pm Entry of Flowers, Fruits and Vegetables

3pm - 6pm Registration and Weigh-In of All Large Livestock

#### JUDGING:

10am Judging of All 4-H and Open Division Poultry 1pm Judging of All 4-H and Open Division Rabbits

NOTE: ALL INDOOR JUDGING ON FRIDAY IS CLOSED TO THE PULIC

1pm Judging of All 4-H Exhibits (Closed to the public)

1pm Judging of All Indoor Exhibits (Closed to the public)

7pm Judging of Flowers, Fruits & Vegetables (Closed to the public)

#### **SATURDAY, AUGUST 26th**

9am - 12pm Jr. Livestock Show (Goat/Sheep Dressing Contest after Jr. Livestock Show)

12-12:15 Taos County/Town of Taos Proclamation

12:15-1pm Quilt of Valor

1pm 4pm Live Entertainment

2:45pm Jr. Livestock Show – Awards Presentation

3pm Jr. Livestock Auction

5pm Buyers Barbeque Dinner (Tickets are available for sale to the public)

#### **SUNDAY, AUGUST 27th**

9am Elk & Turkey Calling Contest

11am Cake Walk

12pm 4pm - Live Entertainment

1pm Watermelon Eating Contest

2pm Pet Parade (Pet Owner/Handler Must be 8 yrs. of age & younger)

3pm RELEASE OF ALL LIVESTOCK

4pm RELEASE OF INDOOR EXHIBITS

#### 2023 TAOS COUNTY FAIR INDEX

Welcome3
2022 Auction Livestock Buyers4
Superintendents5
Entertainers5
Goat/Sheep Dressing/Indoor Sweepstakes7
Awards/Buckle Sponsors8
General Rules for Exhibitors9
Home Economics Division10
Watermelon Eating Contest14
Arts & Crafts Division18
Woodcraft Division18
Floriculture Division19
Fruits, Veg. & Field Crops Division20
Taos County Fair Livestock Rules 4-H and Open Division22
Livestock & Small Livestock29
4-H Project Department31
2023 Taos County Fair Board OfficersIBC
Taos County Extension OfficeIBC



## <u>WELCOME</u>

## TO THE 2023 TAOS COUNTY FAIR

#### A Message From:

#### **The Taos County Fair Board President**

Hello Taos County,

I would like to thank the many people past and present, who make the Fair possible. Your contributions and support are what makes the fair possible. The Taos County Fair Association Members, Taos County Cooperative Extension Staff, Department Superintendents, 4-H Leaders, parents and members, all exhibitors and all who put in a lot of time, effort, and money to make our growing Fair the great success that it is.

The Taos County Fair Association is also looking for new members who are interested in promoting and developing the annual Fair. Membership is open to all Taos County residents of voting age. If you are interested in becoming a member, I would like to visit with you during the Fair.

Come join us and help continue to make the Taos County Fair a great success.

Sincerely,

Julie Kay Vigil-Romero, Taos County Fair Board Association President

The Taos County Fair is a show of products, skills, and handiwork of the people of Taos County. All people, adult and youth, who have a talent may exhibit at the Fair and are welcome and encouraged to enter.

The Fair will take place Thursday, August 24, 2023 through Sunday, August 27, 2023. The Fair exhibits are open to all Taos County residents, in the following categories:

- Agriculture
- Arts and Crafts
- Home Economics
- Floriculture
- Livestock
- •Fruits and Vegetables

There will also be a section of exhibits limited to members of the Taos County 4-H Program. Exhibits in this section (4-H Project Dept.) are determined by the projects that these 4-H exhibitors enrolled in.

#### THANK YOU TO OUR **2022 LIVESTOCK AUCTION BUYERS**

Once again, we would like to take the opportunity to thank the 2022 Junior Livestock Auction Buyers. Without their generous support of our youth and appreciation for all the hard work that goes into raising a 4H or FFA

livestock project, the auction would not be possible.

Alicia Maez All Around Fence Andy & SweetPine Drake BJ Rosales & Krystle Cisneros Bryan Salazar Centinel Bank

Dad's & Sons Dream Ranch

Diana Miller

**Driskell Enterprises** 

Feliz Ortega

Galindo Handyman

**Healy Foundation** 

J&J Septic

Jackson Feed & Livestock

Jose Espinoza

**K&T Plumbing** 

Keith Randall

Kit Carson Electric Coop.

Kristen & Bobby Cisneros

Larry Montoya

Lee Johnson

Los Alamitos Construction

Lujan Cattle

Maria Padilla

Mascarenas Ranch

Matthew Drake

Max & Monica Ortega

Medina Carpet

Mercella Cordova

**NLM Enterprises LLC** 

Olguin's Sawmill & Firewood

Rael's Trucking

Randall Lumber & Hardware

**Rosales Excavation** 

Shannon Cordova

Sierra Hermosa RV Park

Silva's Tires

TG Farms

Tony & Antonia Valdez

Town & Country Chevrolet of Taos

Triple R Excavation

Zach & Jessica Gonzales

#### **COME JOIN US SATURDAY**

@ 3:00pm Jr. Livestock Auction

**Buyers BBQ Following Auction** 

## Rio Grande **E** Hardware

NORTHERN NEW MEXICO'S PREMIER HOME AND BUILDING SUPPLY CENTER

> Improved & Expanded Store. Yard & Lawn & Garden Center



or Tour



Contractor's Service Contor

Special Orders Welcome

Hours: Winter • Mon-Sat & EC 5:30 Summer • Mon-Sat 7:00-6:00 Sundays 10:00-2:00





#### **Taos County Fair Entertainment**

Special Thanks to the following entertainers who have graciously donated their time and talent to make this year's county fair a success:

#### Saturday August 26, 2023

12pm Taos County/Town of Taos Proclamation

12:15 - 1:00 Quilt of Valor

1:00 - 1:30 - Phillip Mtz.

1:30 - 2:00 - Rachel Leon

2:00 - 3:00 - Pete Mtz & Suave

3:00 - 4:00 - Eddie Rael & The Blue Healers

#### Sunday August 27, 2023

12:00 - 1:00 - Uvaldo Olonia 1:00 - 2:00 - Los Niños Bailadores 2:00 - 3:00 - Liz Trujillo 3:00 - 4:00 - The UZ Band

A huge shout out and thanks to all musicians that volunteered their time to help make the 2023 Taos County Fair a great success!!!

Muchisimas Gracias!!!

#### **SPECIAL THANKS**

The Taos County Fair Association, Taos County Extension Office and the Taos County 4-H Council would like to express a special thank you to those who contribute annually to the success of the Taos County Fair through their donations of time, money or goods necessary for certain events.

**The Enchanted Florist,** Floriculture department sponsor **Cid's Food Market,** Fruits, vegetables & field crops dept. **Cid's Cellar,** Wine & Beverages Sponsor

**Taos Mountain Casino,** Co-Sponsor Watermelon Eating Contest

Kevin Branum, Livestock Show Judge

Donald Martinez, Auctioneer

Monica Wilder & SueAnn Vigil, Livestock Office Staff

Billy Archuleta, Entertainment Coordinator

Greg & Rita Robbins & Debra Perrin, Arts & Crafts Judges

Desaree Jimenez, Canning & Baking Judge

Dexter Fields, Poultry Show Judge

Ron Hopkins, Rabbit Judge

Tony Valdez, Fruits, Vegetables and Field Judge

Edna Sturctman, Floriculture Judge

Courtney Mitchell, 4-H Indoor Department Judge

**Carmen Driskell & Joy Czmyrid**, Needle Work Judge, Clothing & Quilting Judge

#### **SUPERINTENDENTS**

#### **HOME ECONOMICS**

Needlework, Clothing &

 Quilting
 David Blackwell

 Baking & Canning
 Maria Padilla

#### **WOODCRAFT, ARTS & CRAFTS & PHOTOGRAPHY**

General.....Sweetpine Drake & Trudy Drake

#### **AGRICULTURE**

Fruits/Veg./Field/Floriculture.......Merly James,
Alicia Waltz& Will Jaremko
Livestock.......Mercella Cordova
Rabbit......Denise Lawrence
Poultry.....Sweetpine Drake

#### **4-H DIVISION**

Cloverbuds, Novice, Junior & Senior Division -Monica Wilder & SueAnn Vigil

Entry tags will be available at the time of entry or registration at the Fairgrounds.

# Taos County Farm and Livestock Bureau


President: Monica Gonzales-Wilder Vice President: Lily Fernandez

Secretary-Treasurer: Telesfor Gonzales

#### **BOARD MEMBERS**

Gerald Boxberger, John Mirabal Merly James & Crestina Trujillo-Armstrong, Women's Committee Chair: Tracy Tatro-Trujillo

WORKING FOR TAOS COUNTY'S AGRICULTURE





# Proud Sponsor of Taos County Fair Ed & Trudy Healy Healy Foundation



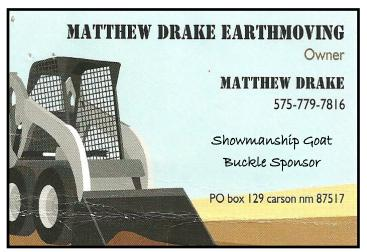
#### Upper Ranchitos Excavation

Ron Salazar - Owner

PO Box 2109 Taos, NM 87571 Phone: 575-751-6769

E-mail: upperranchitos@yahoo.com





ROMAN ROMERO
Owner/Operator

102 Roman CT Taos, NM 87571

(575)613-5137 rrrexcavation@gmail.com





# INDOOR SWEEPSTAKES

## OPEN TO ALL INDOOR EXHIBIT PARTICIPANTS

Enter 3 items in any of the indoor

**Exhibit Departments** 

Amateur and Jr. Divisions

\$10 entry fee

1st place winner will receive 50% of proceeds
2nd and 3rd place winners will receive
Gift Certificates

Winners will be announced Saturday August 26th

No need to be present!

#### **SHEEP & GOAT DRESSING CONTEST**

Saturday - August 26, 2023

All 4-H'ers are encouraged to participate in the Sheep/ Goat Dressing Contest, which will take place after the Jr. Livestock Show. Classes will be determined at time of sign-up. Use your wild imagination as you and your sheep/goat dress up. The contest will be based on sheep/goat, contestant, outfit and the overall picture. The placings will be given to 1st, 2nd and 3rd place. Bonus points may be awarded for creativity and originality.

If you have any questions or concerns feel free to contact the extension office. 575-758-3982



#### **2022 Grand Champions & Sponsors**

Remington Drake (Market Steer) Galindo Family
Alexis Rosales (Market Swine) Rosales Excavation BJ Rosales

**Diego Ortega (Market Lamb)** In Memory of Raymond Vigil by the Vigil Family

**Hudson Drake (Meat Goat)** M Lazy E Boer Goats - Drake Family

**Sarah Martinez (Poultry)** A Storage Place - In Memory of Gilbert Segura

**Raymond Romero (Rabbit)** The Plumbers - Mr. Max Martinez

#### **2022 Reserve Grand Champions**

**Eastin Rosales (Market Swine)** Triple R Excavation - Roman Romero

Mariana Ortega (Market Lamb) In Memory of Mr. & Mrs. Juan I. Gonzales - Marcia Gonzales

**Sarah Martinez (Market Goat)** In Loving Memory of Laverne Cisneros - Krystle Cisneros

Alicia Abeyta (Poultry) In Loving Memory of Mr. & Mrs. Fermin Arguello - Harrison James

**Adriene Rael (Rabbit)** Reservations Unlimited - David Wilcox

#### 2022 Showmanship

**Remington Drake (Market Steer)** Upper Ranchitos Excavation - Ron Salazar

**Alexis Rosales (Market Swine)** Mercella Cordova **Mariana Ortega (Market Lamb)** Mr. G's Electric - Andy Gallegos

**Alexis Rosales (Market Goat)** Earthmoving - Matthew Drake

**Emily Baca (Poultry)** M Lazy E Boer Goats - Drake Family

Candice Stroback (Rabbit) Denise Lawrence

<u>Best of Show Baking Exhibitor: Mariana Romero</u> <u>Sponsored By: Carmen & Jamie Driskell</u>

## Thank You to the Following Departments:

Taos County Government Taos County Facilities Taos County Solid Waste

#### **2023 Grand Champion Sponsors**

Ron Salazar - Upper Ranchitos Excavation (Market Steer)

BJ Rosales - Rosales Excavation (Market Swine)
Vigil Family - In Memory of Raymond Vigil (Market Lamb)

**Drake Family - M Lazy E Boer Goats** (Market Goat) **A Storage Place - In Memory of Gilbert Segura**(Poultry)

Max Stroback - The Plumbers (Rabbit)

#### **2023 Reserve Champion Sponsors**

Hargis James - (Market Steer)
Roman Romero - Triple - R Excavation
(Market Swine)

Marcia Gonzales - In Memory of Mr. & Mrs. Juan I.
Gonzales (Market Lamb)

Cisneros Family - In Loving Memory of Laverne
Cisneros (Market Goat)

Harrison James - In Memory of Mr. & Mrs. Fermin
Arguello (Poultry)
(Rabbit)

#### **2023 Showmanship Sponsors**

Gerald Salazar - A/M Boer Goat (Market Steer)
Mercella Cordova (Market Swine)
Andy Gallegos - Mr. G's Electric (Market Lamb)
Matthew Drake - Earthmoving (Market Goat)
Drake Family - M Lazy E Boer (Poultry)
Denise Lawrence (Rabbit)

Best of Show Baking Exhibitor Sponsored By: Driskell Family



#### **GENERAL RULES FOR EXHIBITORS**

- 1. Only residents of Taos County may exhibit.
- 2. In the 4-H Jr. Div. only members are eligible to exhibit.
- 3. A separate entry tag must be filled out for each entry.
- 4. Each exhibit brought to the fairgrounds must be reported to a department superintendent and placed according to his or her instructions.
- 5. All non-perishable and baked goods exhibits must be in place by 12:00p.m., Friday, and remain in place until release time Sunday, when the fair closes at 4:00p.m.
- 6. All fruits and garden vegetable exhibits must be in Place by 6:00p.m. Friday.
- All indoor exhibits will be entered free of charge.Late entries will not be judged, but may be displayed.
- 8. Every precaution will be taken to protect the exhibits from loss or injury, but the Taos County Fair Board will not be responsible for any loss, injury or damage.
- 9. Ribbons will be given for the 1st through 3rd places. In the livestock divisions, a champion and a reserve champion will be chosen. In indoor departments, Best of Show ribbons may be awarded at judges discretion. All others will receive participation ribbons.
- If there is only one or few entries in a particular class, the section superintendents may combine classes at their discretion.
- 11. Decisions of the judges will be final.
- 12. All entries not picked up by their owners at the specified time can be picked up in the Extension office.
- 13. Exhibitors may enter as many items in a class as they wish, except otherwise specified, by the superintendent or judge may limit the awards of the displays to a single exhibit in anyone class, if deemed necessary or advisable.
- 14. Only enrolled 4-H member or FFA member may participate in Junior Livestock Auction.
  \* Little Clovers may sell their poultry or rabbit in a special auction immediately following the Junior Livestock Auction.
- 15. An exhibitor may choose to sell his or her exhibit by private agreement with a buyer. However, exhibitors may not solicit for sale, place price tags on exhibit, or permit exhibits to be removed from their places before release time.
- 16. All entries must be family oriented. Absolutely no obscene pictures, language, or materials considered offensive or disruptive will be allowed.
- 17. Only items made, canned, or raised after September 1, 2022 are eligible for competition. Items completed prior to this date will be entered for display only (Exception: Cattle). See also special rules for each department.

18. All entries will be tagged under one of the following three categories:

<u>Professional</u> is a person who makes his/her living or supplements his/her income from the sale or his/her baking, art or craft. A person who qualifies this way <u>MUST</u> enter in the Professional category.

<u>Amateur</u> is a person of any age, who does not qualify as a Professional. Anyone under age of 18, who would prefer to compete with adults may enter as an amateur, if he/she wishes. An Amateur may take an occasional sale of his/her work, but does not earn a supplemental or steady income from this type of work.

<u>Junior</u> is a person, age 18 or under, who does not qualify as a Professional. Entrant has the right to select the class, whether he/she wants to enter it as a professional, Amateur or Junior. The section Superintendent can assist in answering questions and help entrant (if requested by entrant) determine class, and may determine whether an entrant is a Professional, Amateur or Junior.

## THE TIME OF CHECK-IN!!!



#### **DEPARTMENT A**

#### **OPEN DIVISION**

#### **HOME ECONOMICS**

#### **Sponsored By: Taos Eyewear**

#### **LOT A - CANNED VEGETABLES**

- All canned products must be exhibited in canning jars with lids. (Standard canning jars & lids)
- Clean jars and rings, label and date.
- One pint, quart or half-pint will constitute an entry.

#### Scorecard for vegetables, fruits and pickles:

Selection: Uniform, size, shape and ripeness Color: Natural color of vegetable or fruit Pack: Make sure jars and rings are clean Condition of Solids: Firm and tender Condition of liquids: Clear

#### **CLASS**

- 1. Asparagus, cut
- 2. Asparagus
- 3. Beets, cut
- 4. Beets, small, whole
- 5. Black-eyed Peas (shelled)
- 6. Black-eyed Peas (snapped)
- 7. Cabbage
- 8. Carrots, sliced
- 9. Carrot, small, whole
- 10. Chili, green(1/2 pt. jar)
- 11. Corn, green (1/2 pt. jar)
- 12. Jalapeños
- 13. Okra
- 14. Peas and carrots
- 15. Peas, English
- 16. Sauerkraut
- 17. Spinach
- 18. Squash, Summer
- 19. Stewed Tomatoes
- 20. String Beans, green
- 21. String Beans, waxed
- 22. Tomato juice
- 23. Tomatoes
- 24. Verdolagas
- 25. Zucchini
- 26. Any others not listed



#### **DEPARTMENT A**

#### **OPEN DIVISION — HOME ECONOMICS**

#### **LOT B — CANNED FRUIT**

- Canned fruit, to be scored as excellent, should be selected carefully and should have the characteristic flavor with as perfect form as possible.
- A solid, economical, and attractive pack is desirable, with only enough clear syrup to fill spaces.
- Containers must be neat and clean.
- Needs to be labeled and dated.

#### **CLASS**

- 1. Apple
- 2. Applesauce
- 3. Apricots
- 4. Cherries, sour, red, pitted
- 5. Cherries, sweet, black
- 6. Cherries, sweet, red
- 7. Grapes, red
- 8. Grapes, white
- 9. Nectarines
- 10. Peaches
- 11. Pears
- 12. Pineapples
- 13. Plums, purple
- 14. Plums, red
- 15. Rhubarb
- 16. Chokecherries
- 17. Any others not listed

#### LOT C — BEVERAGES

Sponsored By: Cid's Cellar

- 1. Chokecherry Wine
- 2. Vinegar
- 3. Beer
- 4. Mead
- 5. Cider
- 6. Any others not listed



#### LOT D — PICKLES

#### **CLASS**

- 1. Apples, spiced
- 2. Beet Pickles
- 3. Bread and Butter Pickles
- 4. Dill Green Beans
- 5. Dill Pickles
- 6. Green Tomato Pickles
- 7. Green Tomatoes, dill
- 8. Kosher Pickles
- 9. Mixed Pickles
- 10. Mustard Pickles
- 11. Peach Pickles, spiced
- 12. Pickled Peppers
- 13. Sweet Cucumbers, whole
- 14. Sweet, sliced or chips
- 15. Watermelon Pickles
- 16. Zucchini
- 17. Any others not listed

#### LOT E — RELISHES

#### **CLASS**

- 1. Barbecue Sauce
- 2. Beet Relish
- 3. Catsup
- 4. Salsa
- 5. Chow Chow or Piccalilli
- 6. Corn Relish
- 7. Cucumber Relish
- 8. Spaghetti Sauce
- 9. Taco Sauce
- 10. Tomato Sauce
- 11. Zucchini Relish
- 12. Green Tomato Relish
- 13. Any others not listed

#### LOT F — BUTTER

• Does the butter jell, is it smooth, good color and not too thick?

#### **CLASS**

- 1. Apple Butter
- 2. Peach Butter
- 3. Pear Butter
- 4. Plum Butter
- 5. Any others not listed



#### LOT G — JAMS

 Is the soft mass of fruit and syrup of a good bright color; and is the jam thick and of good consistency?

#### **CLASS**

- 1. Apricot Jam
- 2. Cherry Jam
- 3. Grape Jam
- 4. Peach Jam
- 5. Plum Jam
- 6. Strawberry Jam
- 7. Chokecherry Jam
- 8. Blueberry Jam
- 9. Any others not listed

#### **LOT H - CONSERVES**

- Should be two or more fruits.
- Cooked with sugar until thick.
- A true conserve contains nuts and raisins, but they maybe added to or omitted from any recipe.

#### **CLASS**

- 1. Peach Conserve
- 2. Pear Conserve
- 3. Plum Conserve
- 4. Rhubarb Conserve
- 5. Any others not listed

#### <u>LOT I — MARMALADES</u>

- Soft fruit jellies.
- Small pieces of fruit should be suspended in the transparent jelly.
- Color should be bright and good for that type of fruit.

#### **CLASS**

- 1. Orange Marmalade
- 2. Any others not listed

#### LOT J — PRESERVES

- Fruit should be of natural color, transparent, plump, and pieces of fruit should hold.
- Syrup should be thick and clear.

- 1. Apple Preserves
- 2. Apricot Preserves
- 3. Apricot/Pineapple Preserves
- 4. Cherry Preserves
- 5. Peach Preserves
- 6. Pear Preserves
- 7. Plum Preserves
- 8. Raspberry Preserves
- 9. Strawberry Preserves
- 10. Tomato Preserves
- 11. Watermelon Preserves
- 12. Nectar, etc.
- 13. Syrup
- 14. Any others not listed

#### LOT K — JELLY

- Color and Clearness: Color determined by kind of fruit; should be free from cloudiness.
- Consistency: Should retain shape when removed from jar, should quiver; tender.
- Texture: Smooth and free from graininess; determined by "feel of mouth."
- Flavor: Pronounced and corresponding to natural fruit flavor.
- Displayed: To be shown in regulation jelly or small jars with good lid, not paraffinic. Label and date jars.

#### **CLASS**

- 1. Apple Jelly
- 2. Cherry Jelly
- 3. Chile Jelly
- 4. Chokecherry Jelly
- 5. Crabapple Jelly
- 6. Grape Jelly
- 7. Mint Jelly
- 8. Peach Jelly
- 9. Plum Jelly
- 10. Quince Jelly
- 11. Strawberry Jelly
- 12. Apricot Jelly
- 13. Blueberry Jelly
- 14. Any other not listed



#### **CLASS**

- 1. Fish
- 2. Elk
- 3. Beef
- 4. Lamb
- 5. Pork
- 6. Any others not listed

#### **LOT M — DAIRY PRODUCTS**

• Dairy Products will be tested.

#### **CLASS**

- 1. Butter
- 2. Cheese
- 3. Yogurt
- 4. Any others not listed

#### LOT N — YEAST BREAD

- All baked goods must be on paper plates and covered with clear plastic wrapping or placed in plastic bags: cookies, biscuits, buns, cupcakes, rolls, muffins, etc.
- Must have five items for an exhibit. One cake, pie, or a loaf of bread will be considered an exhibit.
- Bread should be so completely baked that, when
  pressed upon, it will spring out immediately upon release of pressure. The flavor should be nutty,
  agreeable to taste, and with no suggestion of sourness.

The crumb should be slightly moist, tender, yet not crumbling when compressed, light in weight and Proportion to size, even grain, slightly cream white in color. The rust of a standard loaf should be tender and of medium thickness.

#### **CLASS**

#### Yeast Bread — Loaf (1)

- 1. Beer Bread
- 2. Foreign
- 3. Oatmeal
- 4. Rye
- 5. Sourdough
- 6. All White
- 7. Whole Wheat
- 8. Any others not listed

#### Yeast Bread — Rolls (4)

- 9. Cinnamon Rolls
- 10. Cloverleaf Rolls
- 11. Crescent Rolls
- 12. Hamburger Buns
- 13. Pecan
- 14. Any others not listed

#### LOT O — MISCELLANEOUS BREAD

#### **CLASS**

Miscellaneous Bread — (4)

- 1. Biscuits
- 2. Jalapeno Corn Bread
- 3. Muffins
- 4. Tortillas
- 5. Any others not listed

#### **LOT P — QUICK BREAD**

- Quick Bread (Baked in loaf pan or smaller than 8 inches)
- Fruit breads may or may not have nuts.

#### **CLASS**

- 1. Banana
- 2. Date
- 3. Fruit (Strawberry, Cranberry, etc.)
- 4. Nut
- 5. Pumpkin
- 6. Any others not listed

#### <u>LOT Q — SPECIALTY BREAD</u>

 Display on foil-covered cardboard 1" larger and not to exceed 2" larger than bread.

- 1. Coffee Cake (Quick)
- 2. Coffee Cake (Yeast)
- 3. Holiday Bread
- 4. Swedish Tea Ring
- 5. Any others not listed

#### LOT R — PIES

- Crusts should be golden brown, flaky and crisp eating, cut easily with fork or knife, but hold shape when served and have a pleasant flavor.
- Fruit fillings should be whole fruit or sizes of pieces suited to fruit used.
- Texture should be tender, but hold space. Flavor should be characteristic of fruit used. No starchy taste.

## No Cream Pies OR Whipped Cream Topping CLASS

- 1. Apple Pie
- 2. Blueberry Pie
- 3. Cherry Pie
- 4. Dutch Apple Pie
- 5. Lemon Meringue
- 6. Peach Pie
- 7. Pecan Pie
- 8. Strawberry & Rhubarb Pie
- 9. Fruit Tarts
- 10. Any others not listed

#### LOT S — CAKES

- Cakes will be judged on appearance, lightness, texture and flavor. In the case of iced cakes, consistency and appearance of icing, as well as flavor will be considered.
- Butter cakes should be golden brown in color and light in weight in proportion to ingredients used.
- Sponge cakes should be light brown in color, tender and loose in texture.
- Iced Cakes (Baked in layers of two or more)
- Dark, Light, & Other

#### **CLASS**

- 1. Chocolate
- 2. Devil's Food
- 3. German Chocolate
- 4. Red Velvet
- 5. Banana
- 6. Coconut
- 7. White
- 8. Yellow
- 9. Caramel or Burnt Sugar
- 10. Carrot
- 11. Prune
- 12. Spice
- 13. Any others not lister



#### LOT S- CAKES (continued)

- Un-Iced Cakes (Baked in tube, Bundt, or loaf pan no glaze)
- Sponge/Angel Food, Butter or Shortening and Chiffon CLASS
  - 14. Angel Food, Chocolate
  - 15. Angel Food, White
  - 16. Sponge, Chocolate
  - 17. Sponge, Yellow
  - 18. Applesauce
  - 19. Date
  - 20. Fresh Fruit (Apple, Pear)
  - 21. Fruit, Holiday
  - 22. Pound
  - 23. Spice
  - 24. Chocolate Chiffon
  - 25. Mocha Chiffon
  - 26. Orange or Lemon Chiffon
  - 27. Spice Chiffon
  - 28. Cheesecake
  - 29. Any others not list

#### LOT T — COOKIES - 6 PIECES

- Appearance: Uniform in size and shape, well browned.
- Lightness/Texture: Crisp, tender, even grain.
- Flavor: No taste of baking powder or soda, not too highly seasoned; well-balanced flavor.

#### **CLASS**

- 1. Applesauce Cookies
- 2. Biscochitos
- 3. Brownies or Fudge Squares
- 4. Chocolate Chip Cookies
- 5. Chocolate Drop Cookies
- 6. Coconut Macaroons
- 7. Filled Cookies
- 8. Fruit Bars
- 9. Ginger Cookies, rolled
- 10. Ice Box Cookies
- 11. Oatmeal Drop Cookies
- 12. Peanut Butter Cookies
- 13. Spiced Drop Cookies
- 14. Swedish Spritz Cookies
- 15. White Sugar Cookies, rolled
- 16. Decorated Cookies
- 17. Any others not listed

#### <u>LOT U — CANDY - 6 PIECES</u>

- 1. Caramels (Wrapped in plastic wrap)
- 2. Dipped Caramels
- 3. Dipped Creams
- 4. Divinity
- 5. English Toffee
- 6. Fudge, Chocolate

- 7. Fudge, Caramel
- 8. Fudge, Peanut Butter Chocolate
- 9. Mints
- 10. Peanut Brittle
- 11. Pecan Roll
- 12. Penuche
- 13. Pralines
- 14. Turtles
- 15. Any others not listed

#### LOT V — PASTA

1. Any variety.

### WATERMELON EATING CONTEST

Co-Sponsored By:

Taos Mountain Casino

This contest is open to anyone wishing to participate.

This is a timed event. The object of this contest is to determine who can eat the most watermelon in 1 minute,

WITHOUT THE USE OF HANDS OR ANY OTH-ER ASSIS-

**TANCE EXCEPT FOR THE MOUTH.** The slices of watermelon will be precut to as uniform a size and shape as possible without providing undue advantage to any participant.

Any ties will be broken by the judges. The decision of the judges will be final. Ribbons will be given for 1st thru 3rd place and participation ribbons will be awarded to other participants thereafter.

Age group categories are as follows:

9 years old and under

10 - 13 years old

14 - 18 years old

19 and OVER



# ABM GONZALES ENTERPRISES, INC.

THE GONZALES FAMILY

**WISHES OUR** 



**GREAT SUCCESS** 

AT THE

2023

TAOS COUNTY FAIR

#### **DEPARTMENT A**

**OPEN DIVISION — HOME ECONOMICS** 

#### LOT W — QUILTS, COMFORTERS

The following scoring will be used by the judges in making awards:

Workmanship	40%
Appearance	45%
Harmony of Color	15%
Total	100%

- You may have up to 3 entries per specific category.
- You may look at the general rules for specifications.
- All Hanging Quilts MUST have a hanging sleeve.

#### **CLASS**

- 0. Non Judged
- 1. Primary Applique, Domestic Machine Quilted
- 2. Primary Applique, Longarm Machine Quilted
- 3. Primary Applique, Hand Quilted
- 4. Primary Applique, Tied
- 5. Art any type, including nontraditional material
- 6. Baby Quilts
- 7. First Quilt any type
- 8. Group Quilt Any Type, 3 or more people
- 9. Novelty Quilt Any Type (Yo-Yo, Cathedral Window, Puff, etc.)
- 10. Patchwork Potholders (2)
- 11. Pieced Domestic Machine Quilted
- 12. Pieced Longarm Machine Quilted
- 13. Pieced Hand Quilted
- 14. Pieced Tied
- 15. Quilt of Valor pieced by one or more resident
- 16. Youth—18 or younger at time of entry
- 17. Any others not listed

#### <u>LOT X — RUGS</u>

#### **CLASS**

- 1. Braided
- 2. Crocheted
- 3. Hooked Fabric
- 4. Hooked Yarn
- 5. Woven (Rags)
- 6. Woven (Wool)

#### **LOT Y - EMBROIDERY**

• (Very Little Cross-Stitch. Machine/Hand)

#### **CLASS**

- 1. Apron
- 2. Colcha
- 3. Luncheon Cloth
- 4. Pillow
- Pillowcase
- 6. Punch Embroidery
- 7. Scarf
- 8. Tablecloth

- 9. Tea Towel
- 10. Wall Hanging
- 11. Any Others not listed

#### LOT Z — EMBROIDERY

• (Predominantly Cross-Stitch. Machine/Hand)

#### **CLASS**

- 1. Apron
- 2. Pillowcase
- 3. Scarf
- 4. Tablecloth
- 5. Tea Towel
- 6. Any other not listed

#### LOT ZZ — MISCELLANEOUS

#### **CLASS**

- 1. Braided rug
- 2. Crochet or Knit Toy
- 3. Fabric Pillow
- 4. Infant Toy
- 5. Scuffs/Slippers
- 6. Stuffed Bear
- 7. Stuffed Doll
- 8. Needlepoint Framed
- 9. Any Other Not listed







QUILTS . FABRICS . TY

LADIES FASHIONS . GIFTS

taostogs@taosnet.com

]+[+]+[+]+[+]+[+]+[+]+[+]+[+]+[+]+[+]

15

#### **LOT AA — HOLIDAY CORNER**

#### **CLASS**

- 1. Advent Calendar
- 2. Apron, any holiday
- 3. Centerpiece, any holiday
- 4. Christmas Boot, any material
- 5. Christmas Card Holder
- 6. Christmas Stocking
- 7. Christmas Tree Ornament (3) handmade
- 8. Christmas Tree Skirt
- 9. Fabric Covered Book
- 10. Fabric Decorated Basket
- 11. Fabric Pumpkin
- 12. Hand Made Nativity Scene
- 13. Holiday Door Decoration
- 14. Santa Claus (stuffed)
- 15. Any others not listed

#### LOT BB — CROCHET

#### **CLASS**

- 1. Afghan
- 2. Bedspread
- 3. Cap/Hat
- 4. Cape, Stole or Shawl
- 5. Center piece/Doily
- 6. Tablecloth/Runner
- 7. Framed crochet picture
- 8. Gloves/Mittens
- 9. Neck Scarf
- 10. Pillow
- 11. Pillowcase, trimmed
- 12. Poncho
- 13. Pot Holders (2)
- 14. Sweater/Vest
- 15. Any others not listed

#### LOT CC — HAND KNITTING

#### **CLASS**

- 1. Afghan
- 2. Baby clothes
- 3. Cap/Hat
- 4. Coat or jacket for adult
- 5. Dress
- 6. Embellished
- 7. Neck Scarf
- 8. Shawl
- 9. Skirt
- 10. Suit (jacket and skirt)
- 11. Sweater (adult)
- 12. Sweater (child)
- 13. Vest
- 14. Any others not listed

#### **LOT DD — TEXTILES**

#### **CLASS**

- 1. Weaving
- 2. Hooking
- 3. Macrame
- 4. Felting
- 5. Prints or dyed fabrics
- 6. Fabric Paintings
- 7. Any others not listed

#### **LOT EE — MEN'S WEAR**

All clothing exhibitors must furnish hangers for garments where needed. This includes dresses, suits, vests, pants, blouses, coats, shirts, ponchos, sweaters, and children's clothing.

#### **CLASS**

- 1. Shirts
- 2. Slacks
- 3. Suit Coat or Sport Coat
- 4. Ties
- 5. Other items not

#### **LOT FF — WOMEN'S WEAR**

#### **CLASS**

- 1. Aprons
- 2. Blouses
- 3. Children's
- 4. Coats
- 5. Dresses
- 6. Dresses, child (1-12yrs)
- 7. Jackets
- 8. Jumpers
- 9. Jump Suits
- 10. Pant Suit
- 11. Pants
- 12. Purse—any type
- 13. Skirts
- 14. Sleepwear
- 15. Slip
- 16. Vests
- 17. Western Shirt
- 18. Any others not listed

#### LOT GG — GARMENTS MADE BY JUNIORS

(Under 16 Years of Age)

- 1. Blouses
- 2. Crochet, any article
- 3. Dressers
- 4. Jumpers
- 5. Knit, any article
- 6. Pants or Pant Suit
- 7. Any others not listed

"OUR BUSINESS IS BUILT AROUND YOU"



#### COMPLETE LINE OF BUILDING MATERIALS

FULL LINE OF BUILDING MATERIAL & HARDWARE

TAILORED TO OUR CUSTOMERS' NEEDS
FREE DELIVERY & ESTIMATES
EXPERT ADVICE FOR ANY PROJECT

HOURS: MON-FRI 8:00AM-5:00PM SAT B:90AM-NOON

758-2271 1-888-756-2271 FAX 758-0151




315 PASEO DEL PUELBO SUR TAOS, NEW MEXICO

CONGRATULATIONS
TO ALL
2023
TAOS COUNTY FAIR
PARTICIPANTS!

# STURGES ENTERPRISES INCORPORATED





TAOS, NEW MEXICO

#### **DEPARTMENT B**

#### **OPEN DIVISION**

#### **ARTS & CRAFTS**

#### **Sponsored By: Compton Construction**

- All wall hangings <u>must be</u> mounted and wired for hanging.
- Exhibits in this section must be picked up by their owners by Sunday at 4:00 p.m.
- A person may enter up to three (3) items per category.

#### **LOT HH - PAINTINGS, PRINTS, &DRAWING**

#### **CLASS**

- 1. Painting, oils
- 2. Painting, tempera or acrylics
- 3. Painting, watercolors
- 4. Prints & Drawings (color)
- 5. Pastels
- 6. Mixed Media
- 7. Prints & Drawings (black & white)
- 8. Retablos

#### **LOT II — PHOTOGRAPHY**

#### **CLASS**

- 1. Color Prints/Human Interest
- 2. Color Prints/Landscapes
- 3. Color Prints/Portraits
- 4. Color Prints/Still Life
- 5. Color Prints/Miscellaneous

#### LOT JJ — PHOTOGRAPHY

#### **CLASS**

- 1. Black & White Prints/Landscapes
- 2. Black & White Prints/Portraits
- 3. Black & White Prints/Misc.
- 4. Color Transparencies/Scenes
- 5. Color Transparencies/Portraits
- 6. Color Transparencies/Miscellaneous

#### **LOT KK — POTTERY**

 To include all items made from clay, by hand or original mold and fixed.

#### **CLASS**

- 1. Hand molded clay item
- 2. Original mold clay item
- 3. Commercial mold

#### **LOT LL — CERAMICS**

#### **CLASS**

1. Commercial molds only

#### **LOT MM — JEWELRY**

#### **CLASS**

- 1. Metals
- 2. Plastics
- 3. Ceramics
- 4. Enamels or fibers
- 5. Beads
- 6. Miscellaneous

#### **LOT NN — SCULPTURES**

#### **CLASS**

- 1. Wood
- 2. Ceramics
- 3. Metals
- 4. Plastics
- 5. Fiber
- 6. Stone
- 7. Miscellaneous

#### LOT OO — METAL CRAFTS

#### **CLASS**

- 1. To include all items made of metal for functional reasons.
- 2. To include all items made of metal for decorative purposes.

#### **LOT PP — LEATHERCRAFT**

#### **CLASS**

- 1. Leather articles (all)
- 2. Leather carvings
- 3. Any others not listed

#### **LOT QQ — MISCELLANEOUS**

#### **CLASS**

 To include articles handcrafted by exhibitors in materials not classified elsewhere, such as glass, plastics, enamels and mixed media, at the discretion of the superintendent and the entrant.

## OPEN DIVISION

#### **WOODCRAFT**

#### <u>LOT RR — WOODCRAFT</u>

- 1. Furniture and Doors (soft or hardwood; traditional, colonial and/or contemporary)
- 2. Articles (assembled from kits)
- 3. Sculptures (other than Santos)
- 4. Retablos
- 5. Santos up to 18" in height
- 6. Santos over 18" in height
- 7. Turned Wood
- 8. Miscellaneous

# OPEN DIVISION FLORICULTURE

#### **Sponsored By: The Enchanted Florist**

- Exhibitors may enter a maximum of twelve (12) classes to be judged. Other specimens beyond that may be brought for show only.
- If possible, all specimens should have name or variety specified on the label that is attached to the entry, in addition to the information required in the general rules.
- Labels should be securely tied to the bottom of the container.
- Containers are to be furnished by the exhibitor.
- All house plants must have been in the exhibitor's home for at least three months.
- Entries will be judged for healthy appearance, freedom from damage, size, color, form, and originality of arrangement.
- Entries in this section may be brought to the Agricultural

Center between 8am - 7pm on Thursday, August 24, and 7am - 6pm on Friday, August 25th.

 Entries made after 6pm Friday, will not be judged, but will be accepted for display only.

Special giant size Sunflower contest:

Largest and/or best shaped Sunflower!

\$15 cash for 1st prize.

#### <u>LOT SS — ANNUALS</u>

#### **CLASS**

- 1. Petunias
- 2. Marigolds (M Miniatures; G Giants)
- 3. Zinnias
- 4. Nasturtiums
- 5. Snapdragons
- 6. Sweet Peas
- 7. Bachelor Buttons
- 8. Sunflowers
- 9. Four O'Clocks
- 10. Cosmos
- 11. Larkspur
- 12. Poppies
- 13. Asters
- 14. Calendulas
- 15. Others
- 16. Mixed Bouquets

#### **LOT TT — BIENNIALS & PERENNIALS**

#### **CLASS**

- 1. Roses
  - TS Tea Specimen; Tea Bouquet
  - MS Miniature Specimen
  - MB Miniature Bouquet
  - FS Floribunda Specimen
- 2. Phlox
- 3. Pansies
- 4. Delphinium
- 5. Holly-Hocks
- 6. Mums
- 7. Carnations
- 8. Other
- 9. Mixed Bouquet

#### **LOT UU — BULBS & CORMS**

#### **CLASS**

- 1. Gladiolus
- 2. Dahlias
  - P Pompons S Large Single
- 3. Lilacs
- 4. Cannas
- 5. Tuberous Begonias
- 6. Amaryllis
- 7. Others
- 8. Mixed Bouquets

#### <u>LOT VV — MIXED PERENNIALS, ANNUALS</u> AND BULB BOUQUETS

#### CLASS

1. Bouquet





**Marjorie Perry 575-758-3030** 

622-A Paseo del Pueblo Sur Taos, NM 87571 575-758-3030 \* www.taosflorist.com

#### **LOT WW — HOUSE PLANTS**

#### **CLASS**

- 1. Blooming Plants
  - A African Violets
  - B Begonias
    - 1 Begonias, Regular
    - 2 Tuberous
  - G Geraniums
  - I Impatiens
  - O Others
- 2. Foliage Plants
  - C Coleus
  - O Others
  - P Philodendron
- 3. Ferns
- 4. Hanging Plants
  - B Blooming
  - F Foliage
- 5. Dish Gardens
- 6. Cacti
- 7. Succulents

#### **LOT XX — HERBS & WILDFLOWERS**

#### **CLASS**

- 1. Herbs
  - S Specimen
  - C Collection
  - N Nasturtium
- 2. Wildflowers
  - S Specimen
  - C Collection

#### **DEPARTMENT E**

**OPEN DIVISION** 

## FRUITS, VEGETABLES & FIELD CROPS

#### **Sponsored By: Cid's Food Market**

- All fruits and vegetables will be provided with a paper plate by the superintendent.
- All produce should be cleaned while maintaining some natural leaves, roots, etc.
- Entries may be entered on Thursday, August 24th from 8:00 am -7:00 pm and Friday, August 25th, from 7:00am - 6:00 pm.
- Entries brought after 6:00 pm, Friday August 25th will not be judged but may be exhibited.
- All produce must have been grown within Taos County by the exhibitor.
- For fruits, five (5) specimens are required, unless other wise specified.

- For fruits, the label attached to the exhibit must include the name of the variety as well as all other information given in the General Rules.
- Apples and pears must have stems.
- All 4-H fruits, vegetables, and field crops will be judged separately according to the rules of the Junior (J) Division.

## The Largest Pumpkin Contest!!! \$15 Cash Prize to Winner!

#### **LOT YY - GARDEN VEGETABLES**

- 1. Unique & Specialty vegetables (5 specimens)
- 2. Beans, 12 pods
  - A Green Beans, snap
  - B Yellow Beans, snap
  - C Purple Beans, pod
  - D Horse Beans
  - E Other
- 3. Beans, Pinto, dry 1 quart
- 4. Beets, table (5 roots with ½ top)
- 5. Broccoli, 1 head
- 6. Brussel Sprouts (8 sprouts)
- 7. Cabbage (1 head)
- 8. Carrots (6 roots w/½ top)
- 9. Cauliflower (1 head w/wrapper leaves)
- 10. Collards (6 leaves)
- 11. Corn, sweet (5 ears in husks with tips)
- 12. Cucumbers, 3 fruits
  - A Cucumbers, pickling
  - B Cucumbers, salad
- 13. Chard, 6 leaves
- 14. Egg plant, 1 fruit
- 15. Garlic, 6 mature bulbs w/stalks
- 16. Kale, 6 leaves
- 17. Kohlrabi, 2 roots
- 18. Leeks, 4 bulbs w/stalks
- 19. Lettuce
  - A Lettuce, 1 head w/leaves
  - B Lettuce, leaf, 1 untrimmed head
- 20. Okra, 5 fruits
- 21. Onions (5 mature bulbs)
  - A Onions, white
  - B Onions, yellow
  - C Onions, red
  - D Onions, scallions
- 22. Peas, 12 pods
  - A Peas, edible pods
  - B Peas, green
  - C Other



#### 23. Peppers

- A Peppers, green bell, 5 fruits
- B Peppers, green pungent, 6 fruits
- C Peppers, red, not dry, 5 fruits
- D Peppers, red string dry, at least 3 ft. long

#### 24. Potatoes, 5 tubers

- A Potatoes, red
- B Potatoes, white
- C Potatoes, sweet
- 25. Pumpkins, any variety (1 fruit)
- 26. Radishes, 6, with 1/2 top
  - A Radishes, salad
  - B Radishes, horse
  - C Radish, large winter (Daikon, Spanish, etc.)
- 27. Rhubarb
- 28. Spinach, 3 plants
- 29. Summer Squash, 2 fruits
  - A Zucchini, green & yellow
  - B Crookneck
  - C Pattypan, white & green
  - D Spaghetti
  - E Other
- 30. Winter Squash, 1 fruit
  - A Hubbard
  - B Acorn
  - C Scalloped, white
  - D Other
- 31. Tomatoes, 5 fruits
  - A Tomato, slicing
  - B Tomato, cherry
  - C Tomato, green
- 32. Turnip, any variety (5 roots with 1/2 leaves)
- 33. Watermelon, 1 fruit any variety
- 34. Garden Exhibit (See rules below)
- A collection of 5 or more different products grown in the exhibitor's garden.
- Quantity of each variety should consist of at least half the number required under single item exhibits.
- Exhibit may be arranged in any container no larger than 2' x 2' x 12".
- Large size vegetables are exempt from the half number requirement. Larger numbers than the half requirement may be used.

#### **LOT AAA — FRUIT**

#### **CLASS**

- 1.Apples, red summer variety
- 2. Apples, yellow summer variety
- 3. Apples, red late variety
- 4. Apples, late variety
- 5. Apricots (5 fruits)
- 6. Blackberry
- 7. Blueberry

- 8. Chokecherries
- 9. Grapes, Concord (3 bunches)
- 10. Grapes, white, any variety (3 bunches)
- 11. Grapes, red, any variety (3 bunches)
- 12. Grapes, purple, any variety (3 bunches)
- 13. Peaches, freestone
- 14. Peaches, clingstone
- 15. Pears, any variety
- 16. Plum, any variety (10 fruits)
- 17. Raspberry
- 18. Rutabaga
- 19. Strawberries
- 20. Fruit Basket:

Entries in this category must be in standard bushel round baskets, and should contain at least four (4) kinds of fruits. They will be judged on the basis of quality, number of varieties and appearance.

#### LOT BBB — FIELD CROPS

#### **CLASS**

- 1. Alfalfa, 1 bale
- 2. Grass hay, 1 bale
- 3. Barley, 1 quart
- 4. Beans, pinto 1/2 gal.
- 5. Beans, pinto 1 quart
- 6. Beans, soup 1 quart
- 7. Corn, field, 10 ears
- 8. Grain sorghum, 10 heads
- 9. Oats, 1 quart
- 10. Wheat, 1 quart
- 11. Rye, 1 quart

#### LOT CCC — COMB HONEY

#### **CLASS**

- 1. Honey White
- 2. Honey Amber
- 3. Honey Light Amber

#### **LOT DDD** — **EXTRACTED HONEY**

#### **CLASS**

- 1. Honey White
- 2. Honey Amber
- 3. Honey Light Amber

#### **LOT EEE — LARGEST PUMPKIN CONTEST**

#### CLASS

1. Any pumpkin, squash or squash/pumpkin cultivar may compete.

#### 2023 TAOS COUNTY FAIR LIVESTOCK RULES

Violation of the rules; Any person who violates any of the General or Specific rules may face expulsion from current and future Taos County Fair Livestock Show and Jr. Livestock Auction.

- 1. All exhibitors participating in the Taos County Fair must be a Taos County resident. Any person residing in Taos County or any youth enrolled in Taos County 4-H and/or FFA Chapter, regardless of age, color, disability, gender, national origin, race, religion, sexual orientation, or veteran status can exhibit in the Open Division of the Taos County Fair unless specific department (4-H/FFA) rules allow entries from other counties/states.
- 2. All NON 4-H/FFA exhibits, contests, awards, advertising, entertainment and other activities related to the Taos County Fair must have the expressed written authorization of the Taos County Fair Board.
- 3. In a case where no rule appears to cover a situation, the Fair Board will review the situation and decide a course of action. The Taos County Fair Board and/or Department Superintendents are in charge of interpreting these rules and policies and authorized to take action consistent with these rules and policies. Such decisions will be final. All protests must be made in writing and accompanied by a deposit of \$25 (cash or certified check made out to Taos County Fair Board), which will be forfeited if the protest is not sustained. Any protest must state plainly the cause of the complaint or appeal and must be delivered to the Livestock Superintendent within 24 hours after the occasion of such protest. (This applies to all departments).
- 4. Any person who violates any of the General or Specific Rules will forfeit all fees, privileges and premiums and will be ineligible to participate in current and future Taos County Fairs.
- 5. A Sifting Committee, approved by the Taos County Fair Board, will consist of the department superintendent, Taos County Extension Agent, Fair Board President or his/her appointee and one knowledgeable individual approved by the Board. In such a case an individual holds two positions in the sifting committee and the individual must represent the highest position. The sifting committee's responsibility is to arbitrate any and all discrepancies. The decision of the committee is final.
- 6. All exhibitors participating in the Jr. Livestock auction are required to submit Thank You letters to the buyers, as well as add-ons. The Thank you letters must be sent out within three months from the date of the Junior Livestock Auction. Failure to comply will prohibit exhibitors from showing and selling livestock in the following year.

#### 4-H/FFA JR. LIVESTOCK SHOW RULES

#### **DEADLINES TO ACQUIRE LIVESTOCK:**

- Animals (breeding or market), including poultry and rabbits, must have been owned by the exhibitor and must be under the supervision of the County Agent or FFA Advisor. Beef projects (market or breeding stock) must have been owned by the exhibitor by February 15, of current fair year. Lamb, pig, goat and all small livestock projects must have been owned by the exhibitor by May 1, of current fair year. The original Proof of Purchase/Bill of Sale must be submitted to the Extension Office on or before deadline dates. A copy of the Proof of Purchase/Bill of Sale will be kept at the Extension Office on file.
- All Large Livestock 4-H/FFA/OPEN DIVISION (cattle, sheep, goat & swine) acquired out-of-state or out-of-district will require a vet health certificate and entry permit.

#### TAGGING AND WEIGH-IN

- Identification ear tags for large livestock (Beef, Swine, Lamb and Goat) required by New Mexico Livestock Board and/or New Mexico State Fair. The Extension Office will issue the tags to the Jr. Livestock Exhibitors.
- •Market animal minimum and maximum weights are as follows:
  - -Steers 700 lbs. minimum, no maximum
  - -Pigs 200-275 lbs.
  - -Lambs 85-160 lbs.
  - -Goats 35 lbs. minimum, no maximum

- All livestock, including rabbits and poultry, must be checked by the veterinarian upon arrival at the fair-grounds. Any animals showing signs of disease or sickness will not be allowed to show or sell and will be sent home.
- All animals must be weighed prior to entry, and will be classified light, medium or heavy accordingly. Weigh -In will take place beginning at 3:00 p.m. to 7:00pm on Friday, the day before Jr. Livestock Show.
- Re-weighs will be at the discretion of the Livestock Superintendent. In case of question of any breed placement or weight classes, final decision will rest with the livestock superintendent.

#### **GROOMING/HANDLING**

- Exhibitors of livestock are primarily responsible for the grooming of their livestock. Adults, junior leaders and others may assist younger people in preparing their animals for show. If instruction and assistance is required, the exhibitor must be present and involved. In the absence of the 4-H/FFA exhibitor the superintendent may approve an alternate 4-H/FFA exhibitor, who is currently enrolled in Taos County 4-H/FFA livestock project. If a 4-H/FFA exhibitor has more than one animal in a class, they may have another currently enrolled Taos County 4-H/FFA livestock project member show one of the animals.
- Animals must be clipped at home before arrival at the fairgrounds. Touchups may be done at the fairgrounds, full body clipping of any species is not allowed.
- All livestock must be halter broke and/or gentle to handle, by the registered 4-H/FFA exhibitors.
- If you are a person with a disability who is in need of auxiliary aid or service to participate in the Jr. Livestock Show please notify superintendents for their division TWO WEEKS prior to exhibition.
- All livestock must be free from any disease and parasites.
- Stalls and pens must be kept clean at all times at home and at the Fair.
- Each exhibitor must provide a \$20 per pen deposit (Check or Money Order ONLY- NO CASH) that will be refunded after the fairgrounds/pens are cleaned up. All cages/pens must be cleared by ALL superintendents.
- Each exhibitor is responsible for feeding, watering and cleaning up after their animals daily.
- If there are dirty or empty water containers at county fair, you will be warned to fill it. If we cannot find the exhibitor or their parents and our volunteers have to fill that water, you will forfeit your pen deposit.

#### JR. LIVESTOCK SHOW

- Champions and Reserve Champions will be from the 1st or 2nd place winners from each class.
- All eligible 4-H/FFA members will be allowed to show up to three (3) animals, but will only be allowed to sell a maximum of two (2) animals and only one market steer per participant at the Jr. Livestock Auction, unless all (3) of the participants animals get Grand Champion, then all (3) will be able to sell, limiting (1) market steer.
- All 4-H/FFA Division Livestock Exhibitors are required to submit their "Intent to Show" form(s) by Friday, August 18, 2023, for the animal(s) that they will be showing in the Jr. Livestock Show.
- The livestock judge will select the recipient of the showmanship award during judging.
- All exhibitors must designate their livestock, regardless of species, as either 4-H/FFA or Open Division. A separate area will be designated for Open Division exhibits provided there is adequate room.
- 4-H/FFA members **must** be present at all times during the show and auction.
- 4-H/FFA members who participate in the Jr. Livestock Show <u>must also participate</u> in the showmanship competition unless a problem arises. The decision will be at the discretion of the superintendent.
- •Dress Code for livestock exhibitors will be strictly adhered to. Boots or heavy shoes must be worn at all times in and around pen area. No sandals, cut-off shorts or spandex. No sleeveless or cut-off shirts and no halter tops. Long sleeve, button up, collared shirts tucked into clean blue or black denim pants and a belt will be worn while exhibiting animals. Clean, neat appearances are encouraged. If hair is past chin length, it must be neatly tied back away from the face in a braid or ponytail.
- All 4-H/FFA members showing small and large livestock will be required to attend the Mandatory Orientation meetings. You will not be allowed to participate in the Taos County Fair Jr. Livestock show and sale if you do not attend one of the mandatory orientation meetings.
- All 4-H/FFA members showing small and large livestock will be required to participate in a minimum of 50% of the scheduled clinics with their animal(s).

- Little Clovers Policy& Guidelines: Little Clovers (5-8 years by January 1<sup>st</sup> and enrolled in 4-H) are encouraged to exhibit their projects at the County Fair. Little Clovers may only show one rabbit & one poultry; however, they will only be allowed to sell one animal.
- 4-H/FFA members with special needs will only be required to complete a picture story, to include drawings and/or photographs of projects and general project activities that the child has been involved in during the course of the year and breakdown of the cost of the 4-H/FFA project. Parents are encouraged to help their child accomplish this task. Parents need to notify the Extension Office of their intent to participate in this program.

#### MARKET STEERS/HEIFERS

- NM current registered family brand or a closed 4-H brand on left jaw or FFA brand on the right jaw. No brand—No show!
- Note: Each animal acquired out-of-state or out-of-district will require a vet health certificate and entry permit
- Heifers and bulls (breeding projects) cannot be sold at auction. No breeding livestock of any species will be sold at auction if it is registered as a breeding project at the beginning of the year.

#### MARKET SWINE

- Must be derived from a pseudorabies-free herd.
- All swine must have been originated or purchased within the State of New Mexico or otherwise show proof of origin in accordance with New Mexico Livestock Board Regulations. Each animal acquired out-of-state or out-of-district will require a vet health certificate and entry permit.
- No breeding livestock of any species will be sold at auction if it is registered as a breeding project at the beginning of the year.

#### **MARKET LAMB**

- Tattoo will be required; a 4-H tattoo will be placed in left ear, FFA on the right ear.
- A scrapie tag is required for all sexually intact male and female sheep.
- Lambs shown in breeding classes cannot be shown in market classes and vice versa.
- All market lambs will be slick shorn to a uniform length no more than 1/4" of wool prior to arrival at the County Fair.
- Exhibitors may lift the front legs while setting animal during judging, but cannot be lifted when the judge is touching the animal.
- No breeding livestock of any species will be sold at auction if it is registered as a breeding project at the beginning of the year.

#### **MARKET GOAT**

- All milk teeth must be in place with no eruption of permanent teeth at time of County Fair.
- Wether (castrated buck goat) and doe kids will be allowed to be co-exhibited in the market classes.
- Market goats must be slick-shown with 3/8" of hair or less above the knees and hocks.
- Exhibitors may lift the front legs while setting animal during judging, but cannot be lifted when the judge is touching the animal.
- No breeding livestock of any species will be sold at auction if it is registered as a breeding project at the beginning of the year.

#### DAIRY GOATS/BREEDING

- Dairy Goats/Breeding project must female or be intact male. They must be used for breeding and/or milking.
- There will be a separate showmanship category for dairy goats/Breeding project.
- Dairy Goats/Breeding project CANNOT be sold in the Jr. Livestock Auction.
- If the goats are registered and tattooed, they do not need to be tattooed with the 4-H Tattoo.
- Dairy Goats still need to be clipped just like all other goats.
- No breeding livestock of any species will be sold at auction if it is registered as a breeding project at the beginning of the year.

#### **POULTRY**

• Check in for small livestock will be Thursday August 24, 2023 5:00-7:00 PM and the show will be on Friday August 25, 2023 at 10am.

- All poultry entered to be shown must have a leg band specific to that bird unless being shown in the open division.
- Jr. Livestock exhibitors may show up to TWO poultry in the Jr. Livestock Show. An additional poultry can be shown in the Open Division.
- Exhibitors of Jr. Livestock need only exhibit one bird for showmanship.
- Little Clovers may only exhibit ONE poultry.
- Showmanship will be judged in the show ring and will not be announced until the awards ceremony before the Jr. Livestock Auction.
- Judging of individual poultry will be judged in the cages without the exhibitor. The judge, steward, and/or the superintendent will be the only persons allowed at time of judging during that time. Exhibitors will not be allowed in the poultry area at time of judging.
- Feed may be stored under cages in clean, neat containers.
- Keep aisles clear of debris.
- Cages must be cleaned daily! Shavings are provided; water and feed cups must be brought by the exhibitor.
- Exhibitor is responsible for care of their poultry until it leaves the fairgrounds.

#### **RABBIT**

- Check in for the Small Livestock will be Thursday August 24, 2023, 5:00pm 7:00pm and the show will be Friday, August 25, 2023 at 1pm.
- All small livestock will be vet checked before entering the barn for check in.
- Any animal showing signs of disease will be turned away.
- All rabbits must have a current RHDV2 vaccination certificate to be shown in 4-H/FFA or Open division. All rabbits must have a tattoo ID on the left ear.
- 4-H/FFA exhibitors must always be present during the show and auction.
- Little Clovers will show the judge their animal before the 4-H/FFA or Open Division. They are encouraged to stay and watch the rest of the exhibitors but are not required to do so.
- Showmanship judging of 4-H/FFA members will be held separately from judging of animals.
- Open division rabbit exhibitors are not eligible to compete in showmanship.
- 4-H/FFA Rabbits will be judged by breed. The winners of each breed will compete for Grand Champion and Reserve Grand Champion.
- Open division judging will follow 4-H/FFA judging. Exhibitors will place their animals on the show table. If you are a person with a disability and require assistance, please notify the superintendent at check in.

#### JR. LIVESTOCK AUCTION

- All 4-H/FFA Division Livestock Exhibitors are required to submit their "Bill of Sale" for the Jr. Livestock Auction when they check-in their animal(s), unless you are showing 3 animals then you are required to submit your "Bill of Sale" 30 minutes after your last show class.
- Only 4-H/FFA Division livestock will be sold. Open Division livestock entries will not sell through the Jr. Livestock Auction.
- A 7.5% administrative fee will be assessed of each animal sold in any of the Jr. Livestock Auctions.
- The Jr. Livestock Auction will take place on Saturday, at 3:00p.m., all exhibitors must be on hand by 2:30p.m.
- Only the Best of Show <u>Baking Project</u> of a 4-H member (*novice*, *junior*, *senior*) will be sold at the Jr. Live-stock Auction.
- A special auction will be held immediately following the Jr. Livestock Auction for Little Clovers exhibiting **poultry & rabbits only!**
- Any animals available for resale will be sold by private treaty only by each club, organization, etc. with superintendent approval.

#### **OPEN SHOW LIVESTOCK RULES**

#### **DEADLINES TO ACQUIRE LIVESTOCK:**

• Animals (breeding or market), including poultry and rabbits, must have been owned by the exhibitor. Beef projects (market or breeding stock) must have been owned by the exhibitor by February 15<sup>th</sup> of the current fair year and must have come from the previous year's crop. Lamb, pig, and all small livestock projects must

have been born during the current fair year and must be purchased before May 1<sup>st</sup> of the current fair year. Goats must have their milk teeth intact to show at County Fair and must also be purchased before May 1<sup>st</sup> of the current fair year. If purchased out of state or out-of-district, exhibitor must show brand inspection and/or health certificates. The original Proof of Purchase/Bill of Sale/Brand Card/Registration must be submitted with the Open Exhibitor Entry Form.

Market animal minimum and maximum weights are as follows:

- -Steers 500 lbs. minimum, no maximum
- -Pigs 150-300 lbs.
- -Lambs 50-200 lbs.
- -Goats 15 lbs. minimum, no maximum

#### **GROOMING/HANDLING**

- Exhibitors of livestock are primarily responsible for the grooming of their livestock. Adults, junior leaders and others may assist younger people in preparing their animals for show. If instruction and assistance is required, the exhibitor must be present and involved.
- All livestock must be halter broke and/or gentle to handle, by the registered Open Division exhibitors.
- If you are a person with a disability who is in need of auxiliary aid or service to participate in the Jr. Livestock Show please notify superintendents for their division TWO WEEKS prior to exhibition.
- All livestock must be free from any disease and parasites.
- Stalls and pens must be kept clean at all times at home and at the Fair.
- Each exhibitor must provide a \$20 per pen deposit (Check or Money Order ONLY- NO CASH) that will be refunded after the fairgrounds/pens are cleaned up.
- If there are dirty or empty water containers at county fair, you will be warned to fill it. If we cannot find the exhibitor or their parents and our volunteers have to fill that water, you will forfeit your pen deposit.

#### **OPEN LIVESTOCK SHOW**

- All Open Division Livestock exhibitors are required to submit their "Entry Form for Open Division" form at the time of weigh-in on Friday . 4-H/FFA exhibitors whose animal(s) do not make weight can enter in Open Division.
- All exhibitors must designate their livestock, regardless of species, as either 4-H/FFA or Open Division. A separate area will be designated for Open Division exhibits provided there is adequate room..
- Open Division Exhibitors <u>must</u> be present at all times during the show.
- **Dress Code** for livestock exhibitors will be strictly adhered to. Boots or heavy shoes must be worn at all times in and around pen area. No sandals, cut-off shorts or spandex. No sleeveless or cut-off shirts and no halter tops. Long sleeve, button up, collared shirts tucked into clean blue or black denim pants and a belt will be worn while exhibiting animals. Clean, neat appearances are encouraged. If hair is past chin length, it must be neatly tied back away from the face in a braid or ponytail.
- The weigh-ins will be scheduled by appointment only.

#### MARKET STEER/HEIFER

- NM current registered family brand. No brand—No show!
- Note: Each animal acquired out-of-state or out-of-district will require a vet health certificate and entry permit.

#### **SWINE**

- Must be derived from a pseudorabies-free herd.
- All swine must have been originated or purchased within the State of New Mexico or otherwise show proof of origin in accordance with New Mexico Livestock Board Regulations.

#### <u>SHEEP</u>

- Note: Each animal acquired out-of-state will require a vet health certificate and entry permit. A scrapie tag is required for all sexually intact male and female sheep.
- Lambs shown in breeding classes cannot be shown in market classes and vice versa.
- All market lambs will be slick shorn to a uniform length no more than ¼" of wool prior to arrival at the County Fair.
- Exhibitors may lift the front legs while setting animal during judging, but cannot be lifted when the judge is touching the animal.

#### **MARKET GOATS**

- All milk teeth must be in place with no eruption of permanent teeth at time of County Fair.
- Wether (castrated buck goat) and doe kids will be allowed to be co-exhibited in the market classes.
- Market goats must be slick-shown with 3/8" of hair or less above the knees and hocks.
- Exhibitors may lift the front legs while setting animal during judging, but cannot be lifted when the judge is touching the animal.

#### DAIRY GOATS/BREEDING

- Dairy Goats/Breeding project must female or be intact male. They must be used for breeding and/or milking.
- Dairy Goats still need to be clipped just like all other goats.

#### **POULTRY**

- Check in for small livestock will be Thursday August 24, 2023 5:00-7:00 PM and the show will be on Friday August 25, 2023 at 10am.
- All poultry entered to be shown must have a leg band specific to that bird unless being shown in the open division.
- Jr. Livestock exhibitors may show up to TWO poultry in the Jr. Livestock Show. An additional poultry can be shown in the Open Division.
- Exhibitors of Jr. Livestock need only exhibit one bird for showmanship.
- Little Clovers may only exhibit ONE poultry.
- Showmanship will be judged in the show ring and will not be announced until the awards ceremony before the Jr. Livestock Auction.
- Judging of individual poultry will be judged in the cages without the exhibitor. The judge, steward, and/or the superintendent will be the only persons allowed at time of judging during that time. Exhibitors will not be allowed in the poultry area at time of judging.
- Feed may be stored under cages in clean, neat containers.
- Keep aisles clear of debris.
- Cages must be cleaned daily! Shavings are provided; water and feed cups must be brought by the exhibitor.
- Exhibitor is responsible for care of their poultry until it leaves the fairgrounds.

#### RABBIT

- Check in for the Small Livestock will be Thursday August 24, 2023, 5:00pm 7:00pm and the show will be Friday, August 25, 2023 at 1pm.
- All small livestock will be vet checked before entering the barn for check in.
- Any animal showing signs of disease will be turned away.
- All rabbits must have a current RHDV2 vaccination certificate to be shown in 4-H/FFA or Open division. All rabbits must have a tattoo ID on the left ear.
- 4-H/FFA exhibitors must always be present during the show and auction.
- Little Clovers will show the judge their animal before the 4-H/FFA or Open Division. They are encouraged to stay and watch the rest of the exhibitors but are not required to do so.
- Showmanship judging of 4-H/FFA members will be held separately from judging of animals.
- Open division rabbit exhibitors are not eligible to compete in showmanship.
- 4-H/FFA Rabbits will be judged by breed. The winners of each breed will compete for Grand Champion and Reserve Grand Champion.
- Open division judging will follow 4-H/FFA judging. Exhibitors will place their animals on the show table. If you are a person with a disability and require assistance, please notify the superintendent at check in.

#### All Judges and Judging

- Judges may disqualify or transfer to a correct class, any exhibit that is not truly representative of the class or division.
- During adjudication, no person or persons shall be allowed to express positive or negative influence on judges. Violators of this rule shall face immediate exclusion from judging area; County Fair entry and exhibit from being further judged.

#### PROTESTS ANS APPEALS

- 1. Any exhibitor has the right to appeal the decision of a judge if they can show evidence that the award was made in violation of the rules that govern the event, or that there has been misrepresentation, fraud or collusion. All appeals must be made in writing and filed with the respective County Fair Superintendent immediately. Concerns will be brought to the attention of the Fair Board. Selective department rules shall be referenced that govern the event.
- 2. The Taos County Fair Board and/or Department Superintendents are in charge of interpreting these rules and policies and authorized to take action consistent with these rules and policies. In case where no rule appears to cover a situation, the Fair Board will review the situation and decide a course of action. Such decisions will be final. All protests must be made in writing and accompanied by a deposit of \$25 (cash or certified check made out to Taos County Fair Board), which will be forfeited if the protest is not sustained. Any protest must state plainly the cause of the complaint or appeal and must be delivered to the Livestock Superintendent within 24 hours after the occasion of such protest. (This applies to all departments).

#### **EXHIBITOR RESPONSIBILITIES**

- 1. All animal(s) unloading at the fairgrounds will be inspected by respective fair livestock superintendent and New Mexico Livestock Inspector. All animal(s) with communicable diseases may not unload.
- 2. Livestock exhibitors are required to comply with all of the statutory and regulatory provisions of the State of New Mexico relating to animal health and brand inspection. For updated information please contact the NM Livestock Board at (505) 861-6161.
- 3. All 4-H/FFA entries must be certified for eligibility to show through the County Agent or FFA Advisor. No individual entry or entries without all required signatures and paper work will be accepted. All animals must be owned, cared for and entered in the individual name of the owner.
- 4. 4-H/FFA/Open exhibitors must keep stalls and animals presentable at all times, including walkways in immediate area. Exhibitors must feed, water, and care for their exhibition livestock. The Taos County Fair Board reserves the right to refuse entry in future years to an exhibitor who fails to give proper care and feed to exhibition livestock until released.
- 5. Every exhibitor is responsible for the care, showing and selling of his/her own animal until the Superintendent has issued a release.
- 6. All livestock in a registered breeding class must have certificate of registration in the name of the exhibitor. The certificate must be checked with the superintendent of the respective department.
- 7. All animals will be kept in assigned stall space throughout the Fair. Stall space must be neatly kept and supplied with fresh bedding.
- 8. Market animals that do not meet weight requirements for the prospective 4-H/FFA classes will not be allowed to sell. They will be allowed to show in the Open Division.
- 9. The following are termed Un-ethical Practices:
- Doctoring, doping, or injecting show animals, body "Fill-In", or the alteration, changing, defacing or modification of anatomical structure.
- The removal, alteration, changing, or purposeful damaging of ear tag.
- Any type of injection where oils, glycerin or like substances which are used for body "Fill-In", or added materials such as mud and/or water for added weight.
- External applications of such things as liniments and blistering agents that would cause an edematous condition.
- No adding of artificial or animal hair.
- Any medication and/or approved FDA substance administered during the Fair must be given under the direct supervision of the livestock superintendent.
- Any exhibitor found using the above listed unethical practices, or any other practice deemed unethical by the management will forfeit all awards, premiums and sale money if any, and the exhibitor will be barred from future participation until such time as reinstatement is made by the Fair management.

In addition to the regular in-person livestock clinics, we also recommend these videos: NDSU Extension 4-H Beef Showmanship https://youtu.be/v0Ddda3SO18

NDSU Extension 4-H Sheep Showmanship https://youtu.be/ 1S3 QAGooc

NDSU Extension 4-H Market Goat Showmanship https://youtu.be/rXk0K53HUYI

NDSU Extension 4-H Swine Showmanship https://youtu.be/plknAqfh0dg

Thank you. Julie Kay Vigil-Romero Taos County Fair Board President

#### **LIVESTOCK**

#### **OPEN DIVISION/4-H**

- The rules for livestock in the Open Division are the same as for the 4-H Division. See the listing of "Special Livestock Rules," page 22.
- When filling out the entry forms for livestock in the Open Division, use the same classes listed for the 4-H Division, except that the **prefix is "A" for Adult Open Division and "J" for Junior Division.**

#### LOT FFF — WOOL

#### **CLASS**

- 1. Fine Wool Fleeces
- 2. Half Blood Fleeces
- 3. 3/8 Blood Fleeces
- 4. Fine Ram Fleeces
- 5. Half Blood Ram Fleeces
- 6. 3/8 Blood Ram Fleeces

#### LOT GGG — WOOL ON THE ANIMAL

#### **CLASS**

- 1. Ram Lambs
- 2. Ewe Lambs

#### **LOT HHH — BREEDING BEEF CATTLE**

**LOT III — SHOW LAMBS** 

**LOT JJJ** — BREEDING SHEEP

LOT KKK — SHOW SWINE

**LOT LLL — BREEDING SWINE** 

LOT MMM — DAIRY CATTLE

<u>LOT NNN — MARKET STEERS</u>

#### LOT OOO — GOATS

#### **CLASS**

- 1. Pygmy
- 2. Oberhasli
- 3. Angora
- 4. Toggenburg
- 5. Alpine
- 6. Nubian
- 7. Lamancha
- 8. Saanen



#### **SMALL LIVESTOCK**

#### **OPEN DIVISION/4-H**

#### **LOT PPP — RABBITS**

- All Rabbits MUST be vaccinated for Hemorrhagin Disease prior to entry.
- All rabbits must be in place and registered between
   5:00 pm 7:00pm on Thursday August 24, 2023.
- Rabbit judging will begin at 1:00 pm on Friday, August 25, 2023.
- Judging will be to 4-H and ARBA standards.
- Exhibitors must present their rabbits to the judge.
- If an exhibitor is showing more than one rabbit in each category, additional "helpers" may be used to transport rabbits to the table.
- All pedigreed rabbits must be tattooed in the left ear or they will not be judged.
- All rabbits without a tattoo will be considered in the Utility Rabbit Category.
- The Utility Rabbit Category will include all recognized breeds without a tattoo and all crossbreed rabbits, whether they are raised for meat or as pets.
- Pedigreed rabbits, with tattoos, will be further classified as either Commercial or Fancy.
- Each exhibitor must be able to inform the judge as to the:
  - 1) breed or utility of the rabbit.
  - 2) sex of the rabbit (male=buck, female=doe).
  - 3) the classification (age) of the rabbit:
    - A. Pre-Junior (Commercial rabbit under 3 months of age or under 6 lbs.)
    - B. Junior (Commercial, Fancy or Utility rabbit under 6 months of age)
    - C. Senior (Commercial, Fancy or Utility rabbits over 6 months of age).
- Exhibitors will be asked to remove any rabbits that are sick.

## First through third place ribbons will be awarded in each of the following groups:

#### "A" Adult (Open Division):

Commercial: 1 - 3 ribbons
 Fancy: 1 - 3 ribbons
 Utility: 1 - 3 ribbons

"J" Junior (Open Division):

Commercial: 1 - 3 ribbons
 Fancy: 1 - 3 ribbons
 Utility: 1 - 3 ribbons

One (1) Best of Show ribbon may be awarded in this Division at the discretion of the judge.

#### 4-H Division:

Commercial: 1 - 3 ribbons
 Fancy: 1 - 3 ribbons
 Utility: 1 - 3 ribbons

One (1) Reserve Champion rosette and One (1) Grand Champion rosette and buckles will be awarded to the 4-H Division only.

One (1) showmanship buckle will be awarded to the 4-H currently enrolled in a rabbit project who exhibits at least one rabbit and conforms as closely as possible to the showmanship rules as outlined in the 4-H rabbit project book.

#### **COMMERCIAL RABBITS - 500**

#### **CLASS**

American
 Beveren
 Checkered Giant
 Blue Vienna
 Chinchilla
 D'Argent
 Flemish Giant
 French Lop
 New Zealand
 Palomino
 Satin
 Beveren
 Blue Vienna
 Chinchilla
 Flemish Giant
 Palomino
 Silver Fox

#### **FANCY RABBITS - 501**

#### **CLASS**

1. Angora, English 2. Angora, French

3. Dutch
 4. English
 5. Havana
 6. Mini Lop
 7. Holland Lop
 8. Polish
 9. Rex
 10. Sable
 11. Himalayan
 12. Hotot
 13. Lilac
 14. Silver
 15. Silver Martin
 16. Tan

17. Netherland Dwarf

#### **UTILITY RABBITS - 502**

#### **CLASS**

1. Any recognized breed of rabbits without an ear tattoo and crossbreed rabbits, whether they are raised for meat or as pets.

#### **MEAT PEN - 502A**

#### **CLASS**

Meat pen (3 Utility rabbits per pen). Each Meat pen is a single entry. 4-H members may enter up to two
 (2) meat pens as part of their livestock entries.

#### **LOT QQQ — POULTRY**

- All Poultry must be in place and registered between
   5:00 pm 8:00pm on Thursday August 18, 2022.
- Poultry judging will begin at 10:00 am on Friday, August 19, 2022.
- Judging will be to 4-H and American standards.

#### LOT QQQ — POULTRY

#### **CLASS**

- 1. Bantam
- 2. American Breeds
- 3. Asiatic Breeds
- 4. Mediterranean Breeds
- 5. English Breeds
- 6. Other Chicken Breeds
- 7. Ducks
- 8. Geese
- 9. Turkeys
- 10. Miscellaneous

#### M lazy E Boer Goats/Drake Family

SweetPine Drake 575-420-5271 PO Box 72 Carson, NM 87517 sweetpinedrake1@gmail.com

Grand Champion Goat Buckle Sponsor & Showmanship Poultry









## PARTICIPANTS MUST BE CURRENTLY ENROLLED IN 4-H

Registration of ALL 4-H Indoor Exhibits will be on Thursday from 8:00 a.m. to 7:00 p.m. and Friday from 7:00 a.m. to 10a.m. Late entries will not be judged.

#### **SPECIAL RULES**

- 4-H'ers must be enrolled in the project or activity.
- Judging will be based on the standards listed including any size guidelines in the 4-H project book.
- Judges determine the merit of each exhibit.
- Tape or sew a label giving the exhibitor's name, county and year of project on each article.
- All exhibits must be the work of the exhibitor and completed during the current 4-H year.

#### **JUDGING DIVISIONS**

SECTION C - Little Clovers (AGES 5-8) SECTION N - NOVICE (AGES 9-11) SECTION J - JUNIOR (AGES 12-13) SECTION S - SENIOR (AGES 14-19)

#### **ANIMAL SCIENCE**

No Live Animals in this Exhibit

#### BEEF

#### **CLASS**

- 1. Beef Cattle Exhibit (#01001, 01002, 01003)
- Self-determined advanced Beef exhibit including Self
   -Determined Project Record Form #100.SD.1 or appropriate project record form. (#01009)

#### **DAIRY CATTLE**

#### **CLASS**

- 3. Dairy Cattle Exhibit (#01051, 01052, 01053)
- Self-determined advanced Dairy Cattle exhibit including Self-Determined Project Record Form #100.SD.1 or appropriate project record form. `` (#01059)

#### **GOAT**

#### **CLASS**

- 5. Dairy Goat Exhibit (#01101)
- 6. Meat Goat Exhibit (#01103)

- 7. Pygmy Goat Exhibit (#01104)
- 8. Self-determined advanced Goat exhibit including Self-Determined Project Record Form #100.SD.1 or appropriate project record form. (#01109)

#### **DOG CARE & TRAINING**

#### **CLASS**

- 9. Dog I: Wiggles and Wags Exhibit (#01151)
- 10. Dog II: Bounding Away Exhibit (#01152)
- 11. Dog III: Leading the Way Exhibit (#01153)
- 12. Self-determined advanced Dog Care exhibit including Self-determined Project Record Form #100.SD.1 or appropriate project record form (#01159)

#### **CATS**

#### **CLASS**

- 13. Cat I: Purr-fect Pals project exhibit (#01154)
- 14. Cat II: Climbing Up project exhibit (#01155)
- 15. Cat III: Leaping Forward project exhibit (#01156)
- Self-determined advanced Cat exhibit including Self-determined Project Record Form #100.SD.1 or appropriate project record form (#01169)

#### **HORSE**

#### CLASS

- 17. NM 4-H Horse Exhibit (#01202)
- 18. Horse Science Exhibit (#01204)
- Self-determined advanced Horse exhibit including Self-determined Project Record Form #100.SD.1 or appropriate project record form (#01209)

#### **RODEO**

#### **CLASS**

- 20. Rodeo Exhibit (#01221)
- 21. Self-determined advanced Horse exhibit including Self-determined Project Record Form #100.SD.1 or appropriate project record form (#01229)

#### **POULTRY**

- 22. Poultry Production Exhibit (#01251)
- Self-determined advanced Poultry exhibit including Self-determined Project Record Form #100.SD.1 or appropriate project record form (#01259)

#### **RABBIT**

#### **CLASS**

- 24. Rabbit I: What's Hoppening Exhibit (#01301)
- 25. Rabbit II: Making Tracks Exhibit (#01302)
- 26. Rabbit III: All Ears Exhibit (#01303)
- 27. Self-determined advanced Rabbit exhibit including Self-determined Project Record Form #100.SD.1 or appropriate project record form (#01309)

#### **SHEEP**

#### **CLASS**

- 28. Market Lamb Exhibit (#01351)
- 29. Sheep Production Exhibit (#01353)
- Self-determined advanced Sheep exhibit including Self-determined Project Record Form #100.SD.1 or appropriate project record form (#01359)

#### **SWINE**

#### **CLASS**

- 31. Market Swine Exhibit (#01401)
- Self-determined advanced Swine exhibit including Self-determined Project Record Form #100.SD.1 or appropriate project record form (#01409)

#### **VETERINARY SCIENCE**

#### **CLASS**

- 33. The Normal Animal Exhibit (#01451)
- 34. Animal Disease exhibit (#01452)
- 35. Animal Health and Our World Exhibit (#01453)
- 36. Self-determined advanced Veterinary Science exhibit including Self-determined Project Record Form #100.SD.1 or appropriate project record form (#01459)

#### **SMALL PETS**

#### **CLASS**

- 37. Pet Pals Exhibit (#01501)
- 38. Completed Pet Pals Project Workbook (#01501)
- 39. Scurrying Ahead Exhibit (#01502)
- 40. Completed Scurrying Ahead Project Workbook (#01502)
- 41. Tropical Fish Exhibit (#01504)
- 42. Hamster Exhibit (#01506)
- 43. Guinea Pig Exhibit (#1508)
- 44. Birds (Indoor) Exhibit (#01510)
- 45. Self-determined advanced Small Pets exhibit including Self-determined Project Record Form #100.SD.1 or appropriate project record form (#01509)

#### **HORTICULTURE & AGRONOMY**

SECTION N - NOVICE (AGES 9-11) SECTION J - JUNIOR (AGES 12-13) SECTION S - SENIOR (AGES 14-19)

#### PLANT & SOIL SCIENCE (#02001)

#### **CLASS**

- 100. Poster about soils (#02001)
- 101. Display board utilizing soils (#02001)
- 102. Poster about plant parts & functions (#02001)
- 103. Display utilizing a live plant to illustrate plant parts (#02001 parts must be labeled)
- 104. Terrarium (#02001)
- 105. Self-determined advanced Plant & Soil Sciences exhibit including Self-Determined Project Record Form #100.SD.1 or appropriate record Form. (#02009)

#### **GARDENING (FLOWER) (#02102)**

#### **CLASS**

- 106. Floral Arrangement (#02102)
- 107. Exhibit about Flower Gardening (#02102)
- 109. Self-determined advanced Gardening (Flower) exhibit including Self-Determined Project Record Form #100.SD.1 or appropriate record Form. (#02109)

#### **GARDENING (LANDSCAPE) (#02201)**

#### **CLASS**

- 110. Landscape Gardening Exhibit (#02201)
- 111. Self-determined advanced Gardening (Landscape) exhibit including Self-Determined Project Record Form #100.SD.1 or appropriate record Form. (#02209)

#### **GARDENING (VEGETABLE) (#02251)**

#### **CLASS**

- 112. Produce basket (#02251 collection of produce grown by the member and list of vegetables included)
- 113. Gardening Exhibit (#02251)
- 114. Completed Project Book (#02251)
- 115. Self-determined advanced Vegetable Garden exhibit including Self-Determined Project Record Form #100.SD.1 or appropriate record Form. (#02259)

#### **NATURAL SCIENCE**

#### **RANGE PLANT MANAGEMENT (#02300)**

- 200. Poster about Range Plant Management (#02300)
- 201. Ten mounted range plants with 3x5 labels exhibited in a notebook (#02300)

202. Self-determined advanced Range Management exhibit including Self-Determined Project Record Form #100.SD.1 or appropriate record Form. (#02309)

#### **FORESTRY**

#### **CLASS**

- 203. Poster about Forestry (#02401)
- 204. Forest Tree Collection— cross section of tree trunk/large branch with parts labeled & purpose of part listed. (#02401)
- 205. Self-determined advanced Forestry exhibit including Self-Determined Project Record Form #100.SD.1 or appropriate record Form. (#02409)

#### **ENTOMOLOGY**

#### **CLASS**

- 206. Entomology I Exhibit, (not an insect collection) (#03051)
- 207. Entomology II Insect Collection, (20 specimens from at least 5 orders) (#03052)
- 208. Entomology III Insect Collection, (30 specimens from at least 10 orders) (#03052)
- 209. Entomology IV Insect Collection, (30 specimens from at least 10 orders) (#03052)
- 210. Entomology V Insect Collection, (30 specimens from at least 10 orders) (#03052)
- 211. Self-determined advanced Entomology exhibit including Self-Determined Project Record Form #100.SD.1 or appropriate record Form. (#03059)

#### **BEEKEEPING**

#### **CLASS**

- 212. Learning About Beekeeping exhibit (#03053)
- 213. Working with Honey Bees exhibit (#03054)
- 214. Advanced Beekeeping exhibit (#03055)

#### **WILDLIFE**

#### **CLASS**

- 216. Discovering Wildlife in NM exhibit (#03101)
- 217. Small Game of NM exhibit (#03102)
- 218. Waterfowl Management exhibit (#03103)
- 219. Big Game of NM exhibit (#03104)
- 220. Furbearers exhibit (#03105)
- 221. Self-determined advanced Wildlife exhibit including Self-Determined Project Record Form #100.SD.1 or appropriate record Form. (#03109)

#### **SHOOTING SPORTS**

#### **CLASS**

222. Rifle exhibit showing terms, history, parts, equipment or techniques (#03201)

- 223. Completed Rifle Member Record (project) Book (100.F-38 N-20) Not the project record form. (#3201)
- 224. Pistol exhibit showing terms, history, parts, equipment, or techniques (#03202)
- 225. Completed Pistol Member Record (project) Book (100.F-39-20) Not he project record form. (#03202)
- 226. Shotgun exhibit showing terms, history, parts, equipment, or techniques (#03203)
- 227. Completed Shotgun Member Record (project)
  Book (100.F-40N-18) Not the project record form.
  (#03203)
- 228. Archery exhibit showing terms, history, parts, equipment or techniques (#03204)
- 229. Completed Archery Member Record (project) Book (100.F-41AN-20) Not the project record form.(#03204)
- 230. Muzzleloading exhibit showing terms, history, parts, equipment, or techniques (#03206)
- 231. Completed Muzzleloader Member Record (project) Book (100.F-44N-18) Not the project record form. (#03206)
- 232. Self-determined advanced Shooting Sports exhibit including Self-Determined Project Record Sheet 300.SD.1 (#03209)

#### **SPORT FISHING**

#### **CLASS**

- 240. Poster demonstrating common sport fish species found in your county and the water where they can be found. (#03401)
- 241. Exhibit on fishing safety (#03401)
- 242. Exhibit using rope to demonstrate tying the common knots used in fishing (#03401)
- 243. One original fly or lure crafted by the member with a poster describing which fish and conditions the fly is designed for and how to use the tackle properly. (#03401)
- 244. Self-determined advanced Sport Fishing exhibit including Self-Determined Project Record Form 300.SD.1 (#03409)

## SCIENCE TECHNOLOGY ENGINEERING & MATH

#### **STEAM**

- 300. Self-determined advanced Agri-Science exhibit including Self-Determined Project Record Sheet 300.SD.1 (#04149)
- 301. Self-determined advanced STEAM exhibit including Self-Determined Project Record Sheet 300.SD.1 (#04149)

#### **ELECTRICITY**

#### CLASS

- 302. Flashlight (#04151)
- 303. A simple switch (#04151)
- 304. Electromagnet (#04151)
- 305. Completed Magic of Electricity Project Book (#04151)
- 306. Complete simple circuit demonstrating DC and AC current (#04152)
- 307. Parallel Circuit Board labeled with proper symbols (#04152)
- 308. Series Circuit Board labeled with proper symbols (#04152)
- 309. Battery Alarm (#04152)
- 310. Completed Investigating Electricity Project Book (#04152)
- 311. Exhibit of various electrical wires, labeled with gauge, type and usage (#04153)
- 312. Poster demonstrating 3 major types of light bulbs (#04153)
- 313. Poster showing circuits and switches floor plan of your home, including receptacles and fixtures, labeled with proper symbols (#04153)
- 314. Completed Wired for Power Project Book(#04153)
- 315. Circuit using diodes, label all parts with proper symbols (#04154)
- 316. Circuit that intermittently flashes the LED (#04154)
- 317. A 6 to 8 Watt Amplifier (#04154)
- 318. Completed Entering Electronics Project Book (#04154)
- 319. Self-determined advanced Electricity exhibit including Self-Determined Project Record Sheet 300.SD.1 (#04159)

#### **SMALL ENGINES**

#### **CLASS**

- 320. Crank-It-Up exhibit (#04251)
- 321. Crank It Up-completed project workbook (#04251)
- 322. Warm It Up- exhibit (#04252)
- 323. Warm It Up-completed project workbook(#04252)
- 324. Tune It Up- exhibit (#04253)
- 325. Tune It Up-completed project workbook (#04253)
- 326. Self-determined advanced Small Engines exhibit including Self-Determined Project Record Sheet 300.SD.1 (#04259)

#### **WELDING**

#### **CLASS**

- 327. Unit I Name Plate no larger than 12"x24"x 3/16" or 1/4"(#04301)
- 328. Unit I Silhouettes set of 4 NRA small bore rifle regulation animals ¼" or 3/16" thick (#04301)
- 329. Unit I Clover 12" across by ¼" or 3/16" thick (#04301)

- 330. Unit II Skill Plate (#04302)
- 331. Unit II Adjustable Sawhorse (#04302)
- 332. Self-determined advanced Welding exhibit including Self-Determined Project Record Sheet 300.SD.1 (#04309)

#### **ROCKETRY**

#### CLASS

- 333. Unit I Model Rocket Skill Level I (#04401)
- 334. Unit I Model Rocket Skill Level II (#04401)
- 335. Unit II Model Rocket Multi-Stage (#04402)
- 336. Unit II Rocketry Exhibit (#04402)
- 337. Self-determined advanced Rocketry exhibit including Self-Determined Project Record Sheet 300.SD.1 (#04409)

#### **WOOD SCIENCE**

#### CLASS

- 338. Measuring Up-Flower Box (#04451)
- 339. Measuring Up-Napkin or Letter Holder (#04451)
- 340. Measuring Up-Picture Frame (#04451)
- 341. Measuring Up Completed Project Workbook (#04451)
- 342. Making The Cut-Napkin or Letter Holder (#04452)
- 343. Making The Cut-Birdhouse (#04452)
- 344. Making The Cut-Foot Stool (#04452)
- 345. Making The Cut Completed Project Workbook (#04452)
- 346. Nailing It Together-Bookcase (#04453)
- 347. Nailing It Together-Learning Tree Jigsaw Puzzle (#04453)
- 348. Nailing It Together-Box of Many Uses (#04453)
- 349. Nailing It Together Completed Project Workbook (#04453)
- 350. Finishing Up-Name plate with inlay and overlay (#04454)
- 351. Finishing Up-Step Stool/Chair (#04454)
- 352. Finishing Up-Table-Top Hockey Game (#04454)
- 353. Finishing Up Completed Project Workbook (#04454)
- 354. Self-determined advanced Wood Science exhibit including Self-Determined Project Record Sheet 300.SD.1 (#04259)

#### **ROBOTICS**

#### **CLASS**

360. Self-determined advanced Robotics exhibit including Self-determined Project Record Sheet 300.SD.1 (#04469)

## PERSONALGROWTH & DEVELOPMENT WELCOME TO NM 4-H (#05001)

#### **CLASS**

400. 4-H banner (no larger than 18x24 inches) including name, club, county and clover.

- Embellished using an electronic craft cutting machine (also known as a die cutter or cutting plotter) (#05001)
- 401. 4-H banner (no larger than 18x24 inches) including name, club, county and clover. Embellished using an any other technique other than an electronic craft cutting machine (examples: paint, glitter, buttons, sequins, etc.). (#05001)
- 402. Decorated 4-H T-Shirt (must have 4-H theme). Embellished using an electronic craft cutting machine (also known as a die cutter or cutting plotter). (#05001)
- 403. Decorated 4-H T-Shirt (must have 4-H theme). Embellished using any other technique other than an electronic craft cutting machine (examples: paint, glitter, buttons, sequins, etc.). (#05001)
- 404. Frame decorated with 4-H clover and slogan or motto no larger than 9x12 inches with a photo of 4-H members or a 4-H activity (frame may not contain glass). (#05001)
- 405. Poster showing your participation in a 4-H event or activity. (#05001)
- 406. Self-determined advanced Growth and Development exhibit including Self-Determined Project Record Sheet 300.SD.1 (#05009)

#### **HEALTH & SAFETY**

#### **CLASS**

- 407. Sports Fitness exhibit (#05040)
- 408. Self-determined advanced Physical Fitness exhibit including Self-determined Project Record Sheet 300.SD.1 (#05049)
- 409. Self-determined advanced Health exhibit including Self-determined Project Record Sheet 300.SD.1
- 410. Self-determined advanced Safety exhibit including Self-Determined Project Record Sheet 300.SD.1 (#05039)

#### **CITIZENSHIP**

#### **CLASS**

- 411. Unit I: My Clubs and Groups project exhibit (#05351)
- 412. Unit II: My Community project exhibit (#05352)
- 413. Unit III: My Heritage project exhibit (#05353)
- 414. Unit IV: My Government project exhibit (#05354)
- 415. Unit V: My World project exhibit (#05355)
- 416. Self-determined advanced Citizenship exhibit including Self-Determined Project Record Sheet 300.SD.1 (#05359)

#### **LEADERSHIP**

#### CLASS

- 417. Leadership I- poster demonstrating personal leadership (#05201)
- 418. Leadership II- photo story showing personal leadership event (#05203)
- 419. Leadership III- written goals, action plan and results of a leadership event encouraging leadership in others (#05205)
- 420. Self-determined advanced Leadership exhibit including Self-Determined Project Record Sheet 300.SD.1 (#05209)

#### **SPEAKING**

#### CLASS

- 421. Written speech on a topic of choice given at a 4-H event (#05301)
- 422. Portfolio on a speech given at a 4-H Event. Must include written speech, supporting materials (such as photos, news articles, letters, awards or other pieces of information that support speech given), and a reference list of sources used (#05301)
- 423. Picture Display of Visual Aids used to support a presentation. (#05301)
- 424. Video of Speech (#05301)
- 425. Written story of your Public Speaking Experience (#05301)
- 426. Self-determined advanced Public Speaking exhibit including Self-Determined Project Record Sheet 300.SD.1 (#05309)

#### **CLOWNING**

#### **CLASS**

- 427. Clowning project exhibit (#05401)
- 428. Self-determined advanced Clowning exhibit including Self-Determined Project Record Sheet 300.SD.1 (#05409)

#### **DIGITAL STORY TELLING**

#### **CLASS**

- 429. Exhibit About Digital Story Telling (#5311)
- 430. Digital Story with a 4-H Theme (#5311)
- 431. Digital Story with a non 4-H Theme (#5311)

#### **NEW MEXICO FLAVOR**

- 502. Plate of three (3) flour tortillas (specify flour type) (#05501)
- 503. Chile Ristra (#05501)
- 504. Recipe Box with recipes (#05501)
- 505. Plate of (3) Biscochitos (#05501)
- 506. Plate of (3) NM Wedding Cookies (#05501)
- 507. Plate of (3) Corn Tortillas (#05501)
- 508. Plate of three (3) empanadas (#05501)

#### UNIQUELY NEW MEXICO

#### **CLASS**

- 509. Journal about a County Trip (#05002)
- 510.Small Sand Art Article (4"x4", 5"x5", or 6"x6") (#05502)
- 511. Large Sand Art Article (8"x11" or 12"x12") (#05502)
- 512. Tin Art Article (#05502)
- 513. Corn Necklace (#05502)
- 514. Cornhusk Doll (#05502)
- 515. Pinata (#05502)
- 516. Craft of your Choice (must pertain to NM) (#05502)

#### **NEW MEXICO ROUNDUP**

#### **CLASS**

- 517. Rope Article (#05503)
- 518. Plate of three (3) sourdough biscuits (#05503)
- 519. Beef Jerky four (4) strips (#05503)
- 520. Trail mix (1\2 pint jar) (#05503)
- 521. Poster of Your County Agricultural Products (#05503)
- 522. Poster on the Cattle Industry in New Mexico (#05503)
- 523. Poster on the Sheep Industry in New Mexico (#05503)
- 524. Craft of Your Choice using a recycled boot (#05503)
- 530. Self-determined advanced Cultural Education exhibit including Self-determined Project Record Sheet 300.SD1 (#05509)

#### **COMPUTER**

#### **CLASS**

600. Self-determined advanced Computer exhibit Including self-determined Record Sheet 300.SD-1 (#08109)

#### **CREATIVE ARTS**

#### **LEATHERCRAFT**

#### **CLASS**

- 700. Coaster (#06001)
- 701. Dog Collar (#06001)
- 702. Coin Purse (#06001)
- 703. Knife Sheath (#06001)
- 704. Other Stamped item (#06001)
- 705. Practice Board (#06001)
- 706. Unit II Exhibit Board (#06002)
- 707. Unit III & Advanced Wallet/Checkbook Cover (#06003)
- 708. Unit III & Advanced Belt (#06003)
- 709. Unit III & Advanced Chaps/Chinks (#06003)
- 710. Unit III & Advanced Purse/Bag (#06003)
- 711. Unit III & Advanced Notebook/Portfolio/Tablet Case (#06003)
- 712. Unit III & Advanced Home or Office accessory (#06003)

- 713. Unit III & Advanced Tack and Saddle Accouter ments(#06003)
- 714. Unit III & Advanced Gun Cases/Holster (#06003)
- 715. Unit III & Advanced Saddle (#6003)
- 716. Unit III & Advanced any other small item not suitable for the above classes (no larger than an 8 ½x 11 sheet of paper) (#06003)
- 717. Unit III & Advanced any other large item not suitable for the above classes (larger than an 8 ½x 11 sheet of paper) (#06003)
- 718. Self-determined advanced Leathercraft exhibit including Self-determined Record Sheet 300.SD-1 (#06009)

#### **BRAIDING**

#### **CLASS**

- 725. Unit 1 Exhibit board (#06011)
- 726. Unit 2 Cobra Braid Stickman or Dragonfly Keychain (#06012)
- 727. Unit 2 Buckle Bracelet (#06012)
- 728. Unit 2 Knot Bracelet (#06012)
- 729. Unit 2 Horse Halter (#06012)
- 730. Unit 2 Handle Wrapped Item (#06012)
- 731. Unit 2 Other item using knots or braids within project book (#06012)
- 732. Advanced Braided Belt (#06013)
- 733. Self-determined advanced Braiding exhibit including Self-determined Record Sheet 300.SD-1 (#06019)

#### **EMBROIDERY**

#### **CLASS**

- 800. Unit 1 Embroidery article for yourself (#06051)
- 801. Unit 1 Embroidery article for your home (#06051)
- 802. Unit 2 Embroidery article meeting Unit 2 requirements (#06051)
- 803. Unit 3 An article using colcha (#06051)
- 804. Unit 3 An article using crewel (#06051)

#### **CROSS-STITCH**

- 805. Unit 1 Cross-stitch article using pre-stamped Design (#06055)
- 806. Unit 1 Cross-stitch article using transfer design. (#06055)
- 807. Unit 2 Cross-stitch article on even weave fabric from charted design (#06055)
- 808. Unit 2 Cross-stitch article on gingham from charted design (#06055)
- 809. Unit 2 Cross-stitch on perforated paper from charted design (#06055)
- 810. Unit 3 Cross-stitch article charted from a picture (#06055)
- 811. Unit 3 Cross-stitch article from original chart (#06055)
- 812. Unit 3 Cross-stitch exhibit done in Assisi (#06055)

#### **NEEDLEPOINT**

#### CLASS- ALL INCLUDE PROJECT RECORD SHEET

- 813. Unit 1 Design in half cross-stitch and completed project record sheet (#06071)
- 814. Unit 1 Design in half cross-stitch and continental stitch and completed project record sheet. (#06071)
- 815. Unit 2 Sampler with 12 stitch variations finished appropriately and completed project record sheet. (#06071)
- 816. Unit 2 Knife-edge pillow or picture including at least 6 stitch variations and completed project record sheet. (#06071)
- 817. Unit 3 Article in Bargello, Florentine, Hungarian, Parisian, Brick or upright Gobelin stitch and completed project record book. (#06071)
- 818. Unit 3 Article using at least five slanted and two straight stitch variations and completed project record book. (#06071)

#### **CROCHET**

#### **CLASS**

- 819. Unit 1– Scarf, cap or beret (choose 1) using combination of single and double crochet stitches. (#06061)
- 820. Unit 1– Pillow using granny square design. (#06061)
- 821. Unit 2— Potholder using basic crochet stitches and one or more pattern stitches. (#06061)
- 822. Unit 2– Decorative Stitch Pillow using basic stitches and one or more pattern stitches. (#06061)
- 823. Unit 3- An afghan, shawl, scarf or throw using one or a combination of the following stitches: Afghan Stitch, Broomstick Lace, or Hairpin Lace. (#06061)

#### **MACRAME**

#### **CLASS**

- 824. Unit 1— Two small articles illustrating square and half hitch knots and their variations and completed project record sheet. (#06081)
- 825. Unit 2– Two articles using different knots or knot variations of different types of yarn or cord and completed project record sheet. (#06081)
- 826. Unit 3- Article of original design with chart.

#### **KNITTING**

#### **CLASS**

- 827. Unit I Two small articles, using the basic knitting stitches knit and purl (head band, cap, slippers, belt, purse, placemats, pillow top, scarf, muffler, or other items). (#06041)
- 828. Unit II Two articles (shrink, vest, simple sweater, poncho, shawl, cap and/or mittens) showing:
  - a. Increasing and decreasing stitches
  - b. Two or more connected pieces

- c. Use of two or more colors (as in stripes)
- d. A combination of at least two variations of basic knit and purl stitches in each article. (#06041)
- 829. Unit III Garment or large article such as an afghan, coat, sweater, dress, suit or other item, using a pattern that includes a design variation in stitch pattern and/or color. (#06041)
- 830. Unit III Mittens, socks or hat knitted using four needles. (#06041)

## **4-H Weaving**

#### **CLASS**

- 831. Constructed Loom (#06065)
- 832. Woven Coaster (set of 4) (#06065)
- 833. Woven Placemat (#06065)
- 834. Self-Determined advanced Fibercraft exhibit including Self-Determined Record Sheet #100SD-1 or appropriate project record sheet 300.SD.1 (#06099).

#### **CERAMICS**

- 900. One glazed item. (#06101)
- 901. One underglazed item- a ceramic color was used under a glaze. (#06101)
- 902. One overglazed item- decorative finish fired on a glazed surface. (#06101)
- 903. One unfired finished item- stains, dry brush, gold leaf, air brush, etc. (#06101)
- 904. Molded formed slip cast item (no commercial made item: exhibitor must have prepared them selves) (#06101)
- 905. One hand-molded (built) clay item using pinch pot method. (#06101)
- 906.One hand-molded (built) clay item using coil pot method. (#06101)
- 907. One hand-molded (built) clay item using slab method. (#06101)
- 908. One wheel formed (thrown) item. (#06101)
- 909. One air-dryer decorative item. (#06101)
- 910. One greenware adaptation item. (#06101)
- 911. Self-determined advanced Ceramics exhibit including Self-determined Record form 300.SD.1 (#06101)



#### **PHOTOGRAPHY GUIDELINES**

- Single photographs (3½" x 5", 4" x 6", or 5" x 7" prints) must be mounted on an 8"x 10" backing without frames or glass, with a caption.
- Sets of 2 or 3 photographs (3½" x 5" or 4" x 6" prints) must be mounted on an 11"x 14" backing without frames or glass, with a caption for each photo.
- Sets of 4 or 5 photographs (3 1/2"x 5"or 4"x 6" prints) must be mounted on a 14"x 22" backing without frames or glass, with a caption for each photo.
- Backing needs to be sturdy enough to support photo and travel well.

# PHOTOGRAPHY-UNIT I FOCUS ON PHOTOGRAPHY (#06201)

#### **CLASS**

- 1000. Unit 1- Set of 2 Portraits (two photos of the same person one using landscape and one using portrait position)
- 1001. Unit 1- Set of 2 Shadow Photos (one with Item casting shadow, one of shadow only)
- 1002. Unit 1- Trick photo
- 1003. Unit 1- Same subject taken with front, back, side and top lighting (4 photos)
- 1004. Unit 1- Set of Birds Eye view and Bugs Eye view Photos (2 photos)
- 1005. Unit 1- Black & White photo
- 1006. Unit 1- Flash Photo
- 1007. Unit 1 Selfie Photo
- 1008. Unit 1 Photo with completed scorecard

# PHOTOGRAPHY- UNIT II CONTROLLING THE IMAGE (#06202)

#### **CLASS**

- 1009. Unit 2- Photo Showing Good Composition
- 1010. Unit 2 Panorama photo
- 1011. Unit 2- Photo set at night
- 1012. Unit 2 Photo featuring a reflection
- 1013. Unit 2 Creative use of color photo (without editing)
- 1014. Unit 2 Black & White photo with some color added.
- 1015. Unit 2 (5) photos of the same subject taken from different angles.
- 1016. Unit 2 Photo documenting a 4-H event with caption.

# PHOTOGRAPHY- UNIT III MASTERING PHOTOGRAPHY (#06203)

#### CLASS

- 1017. Unit 3 Action Photo
- 1018. Unit 3 Still-life Photo
- 1019. Unit 3 Silhouette Photo
- 1020. Unit 3 Portrait Photo

- 1021. Unit 3 Photo featuring interesting shapes/ textures/patterns
- 1022. Unit 3 Create a photo joiner include title
- 1023. Unit 3 Color photo converted to black and white must include original photo.
- 1024.Unit 3 Display of 3 photos for a marketing Brochure
- 1025. Unit 3 Exhibit of 5 specialty photos (photos using special lens, special effects, lighting and/or other specialized equipment labelled for technique)
- 1029. Self-determined advanced Photography exhibit including Self-determined Project Record Sheet 300.SD.1 (#06299)

## **SCRAPBOOKING (#06206)**

#### **CLASS**

- 1030. One Scrapbook page in 8.5"×11" or 12"×12" format.
- 1031. Two Scrapbook pages in 8.5"×11" or 12"×12" format that go together in a set (a two page spread.)
- 1032. One completed theme album of any size.
- 1033. One completed gift album of any size.
- 1034. One covered photo album.
- 1035. Self-determined advanced Scrapbooking exhibit including Self-determined Record Sheet 300.SD.1 (#06209)

#### DUDED UP DENIM (#07163)

• Items must follow patterns/instructions included in the project book.

#### **CLASS**

- 1040. Pocket Purse
- 1041. Pot Holder
- 1042. Apron
- 1043. Pocket Frame
- 1044. Magnetic Board
- 1045. Rag Quilt
- 1046. Any other items from project book.

#### **JEWELRY MAKING (#06111)**

 Items must utilize techniques learned in the project Book. (Do Not use crimp covers)

- 1050. Pair of Earrings
- 1051. Keychain
- 1052. Leather bracelet
- 1053. Necklace
- 1054. Bookmark
- 1055. One complete set: including earrings, necklace and bracelet
- 1056. Jewelry Business Portfolio: including business name, logo, outline of 5 step marketing plan and product pricing worksheets.

- 1057. Other item using memory wire, elastic bead cord Or flex bead cord.
- 1058. Self-determined advanced Jewelry exhibit including Self-determined Project Record Sheet 300.SD.1

# **ORIGAMI (#06207)**

#### **CLASS**

- 1070. Origami Exhibit types of paper, techniques, history, etc.
- 1071. Origami House
- 1072. Origami Piano
- 1073. Origami Crane
- 1074. Origami Ball
- 1075. Origami Four Leaf Clover
- 1076. Origami item not n project manual

# **HOME ECONOMICS**

# SEWING & CLOTHING SEWING I (#07002)

#### **CLASS**

- 1100. Unit 1 Sewing Tool Kit
- 1101. Unit 1 Simple Gathered Skirt
- 1102. Unit 1 Quick and Easy Tote Bag
- 1103. Unit 1 Scrunchie

# **SEWING II (#07003)**

#### **CLASS**

- 1104. Unit 2 Patchwork Pillow
- 1105. Unit 2 Handy Dandy Apron
- 1106. Unit 2 X-citing Pants or Shorts
- 1107. Unit 2 X-tra Special Shirt

# **MIX AND MATCH I (#07101)**

#### (no zipper in garments)

#### **CLASS**

- 1108. Sam, the Slinky Snake
- 1109. Skirt and top
- 1110. Vest and skirt/pants
- 1111. Top and pants/shorts
- 1112. Jumper and top

# **MIX AND MATCH II (#07102)**

#### (one garment must include a zipper)

#### **CLASS**

- 1113. Top and skirt
- 1114. Top and pants/shorts
- 1115. Jumper and top
- 1116. Outfit with three pieces
- 1117. Vest and pants/skirt

# LET'S MAKE A T-SHIRT (#07103)

#### **CLASS**

1118. T-shirt

## **SEW AND GO (#07104)**

#### **CLASS**

- 1119. Quick Sack
- 1120. Jumbo Garment Bag
- 1121. Handy Duffle Bag
- 1122. Super Duffle Bag

# **CREATIVE TOUCHES (#07105)**

#### **CLASS**

- 1123. Embellished Shirt or Top
- 1124. Embellished Jacket or Outerwear
- 1125. Embellished Bottoms (Pants, Capris, Skirt, Or Shorts)
- 1126. Embellished Shoes
- 1127. Embellished Hat
- 1128. Other Embellished Item or Accessory

# SENIOR CLOTHING CONSTRUCTION I (Senior Level Only)

## **CASUAL WEAR (#07153)**

#### CLASS

- 1129. Casual dress one or two piece
- 1130. Pants/slacks with blouse/shirt/top (2 pieces)
- 1131. Shorts and blouse/shirt/top (2 pieces)
- 1132. Skirt and blouse/shirt/top (2 pieces)
- 1133. Jumper and blouse/shirt/top (2 pieces)
- 1134. Jumpsuit

# **COORDINATES (#07153)**

#### **CLASS**

- 1135. Three (3) piece coordinates skirt/short/pants/ vest/ jacket/dress
- 1136. Four (4) piece coordinates skirt/short/pants/ vest/jacket/dress

# **DRESS-UP ATTIRE (#07153)**

#### **CLASS**

- 1138. Dress (non-formal)
- 1139. Suit Skirt/pant and jacket (at least 2 pieces)
- 1140. Dress and jacket (2 pieces)

# **FORMAL WEAR (#07153)**

- 1141. Prom dress or bridesmaid's dress (short)
- 1142. Prom dress or bridesmaid's dress (long)
- 1143. Wedding dress
- 1144. Tuxedo
- 1145. Cutaway coat and slacks

# SENIOR CLOTHING CONSTRUCTION II

# (Senior Level Only)

 All garments must be the original design or adaptation of the exhibitor.

#### **CLASS**

- 1146. Shirt/Blouse/Top
- 1147. Pants/Shorts/Skirt

**CREATIVE DESIGN (#07154)** 

- 1148. Dress
- 1149. Two-Piece Outfit Shirt/Top/Jacket & Pants/ Skirt
- 1150. Three-Piece Outfit Jacket, blouse/Shirt/Top & Pants/Skirt.

# **FASHION MAGIC**

(Senior Level Only)

## PHASE I - WARDROBE PLANNING (#07155)

#### CLASS

- 1164. Planning notebook & Clothing Ensemble
- 1165. Wardrobe Planning Exhibit

# PHASE II - CLOTHING COORDINATION (#07162)

#### **CLASS**

- 1166. Coordination Notebook & Clothing Ensemble
- 1167. Clothing Coordination Exhibit

# PHASE III - FASHION CONSUMERISM & CAREERS (#07161)

#### **CLASS**

1168. Fashion Consumerism & Careers Exhibit

# **SERGER SEWING (#07158)**

#### **CLASS**

- 1169. Tissue Cover
- 1170. Eyeglass case
- 1171. Book cover
- 1172. Tote bag
- 1173. T Shirt
- 1174. Running shorts
- 1175. T-Shirt dress
- 1176. Half slip
- 1177. Fringed skirt and shawl (2 pieces)
- 1178. Scarf
- 1179. Set of 4 place mats and napkins
- 1180. Advanced garment

# **CLOTHING SD (#07199)**

1181. Self-determined advanced Sewing & Clothing exhibit including Self-determined Project Record Sheet 300.SD-1

# **QUILTING (#06030)**

#### CLASS

- 1182. Quick & Easy Throw
- 1183. Rag Throw
- 1184. Large Rag Quilt
- 1185. Rail Fence Throw quilted by member (tied, hand or machine quilted)
- 1186. Rail Fence Throw quilted by other
- 1187. Rail Fence Quilt quilted by member (tied, hand or machine quilted)
- 1188. Rail Fence Quilt quilted by other
- 1189. 9-Patch Throw quilted by member (tied, hand or machine quilted)
- 1190. 9-Patch Throw quilted by other
- 1191. 9-Patch Quilt quilted by member (tied, hand or machine quilted)
- 1192. 9-Patch Quilt quilted by other
- 1193. Quick & Easy Pillowcase
- 1194. Rag Quilt Pillow
- 1195. Rail Fence Pillow
- 1196. 9-Patch Pillow
- 1198. Self-determined advanced Quilting exhibit including Self-determined Project Record Sheet 300.SD.1

#### **FOODS & NUTRITION**

# **QUICK MEALS (#07382)**

#### **CLASS**

- 1205. Spicy Granola Cereal (1/2 pint jar)
- 1206. Breakfast Bars (3)
- 1207. Oatmeal Applesauce Cookies (3)
- 1208. Menu for a day (mounted on firm paper 8 1/2"x11")
- 1209. Completed project workbook

## **OUTDOOR COOKING**

# **OUTDOOR COOKING UNIT 1 - ON THE GRILL**

 No actual food items will be accepted as an exhibit (#07386)

#### **CLASS**

- 1214. Unit 1 Outdoor Cooking Grilling exhibit
- 1215. Unit 1 Outdoor Cooking Grilling Recipe (original or adapted mounted on firm paper 8 1/2"x11") And completed Meal Planning Worksheet (pages 43-45) of the On the Grill project book.

# OUTDOOR COOKING UNIT 2 - GOING DUTCH (#07387)

#### **CLASS**

1217. Unit 2 - Outdoor Cooking - Dutch Oven exhibit

1218. Unit 2 - Outdoor Cooking - Dutch Oven Recipe (original or adapted - mounted on firm paper 8 1/2"x11") And completed Meal Planning Worksheet (pages 20-22) of the Going Dutch project book.

# **SUPER SNACKING (#07257)**

#### **CLASS**

- 1225. Super Snacking exhibit
- 1226. Snack Attack Recipe Box (15 recipes with all five parts of the recipe)
- 1227. Weekly Snack Record (7 days worth of snacks, serving size, and appropriate food group mounted on a 8.5"x11" paper)
- 1228. My Plate Exhibit
- 1230. Self-determined advanced Food & Nutrition exhibit including Self-determined Record Sheet 300.SD-1 (#07399)

# **BAKING**

(ALL Baking Exhibits must be made using the recipes provided)

# **BAKING I (#07280)**

#### CLASS

- 1300. Three (3) biscuits
- 1301. Three (3) plain muffins
- 1302. Three (3) chocolate chip cookies
- 1303. Three (3) Ginger Cookies
- 1304. Three (3) Snickerdoodles
- 1305. Three (3) Plain Brownies 2"X2" squares

# **BAKING II (#07282)**

#### **CLASS**

- 1306. Banana Nut Bread one loaf
- 1307. Zucchini Bread one loaf
- 1308. Three (3) Brown Sugar Nut Cookies
- 1309. Three (3) Jam Thumbprint Cookies
- 1310. Three (3) Strawberry Scones
- 1311. Cornbread two 3" X 3" squares
- 1312. Three (3) Hidden Veggie Muffins
- 1313. Fruit Filled Coffee Cake any fruit in recipe (two 3" X 3" squares)

# **BREADS (#07284)**

#### **CLASS**

- 1315. Three (3) Cinnamon rolls (iced and made from the crescent roll dough recipe provided in the project book)
- 1316. Three (3) Whole wheat refrigerator rolls
- 1317. One (1) 9x5 loaf white yeast bread
- 1318. Three (3) Crescent rolls
- 1319. Three (3) Angel biscuits

1320. One (1) loaf or three (3) rolls of any other specialty bread from project

## **PASTRY & PIES (#07286)**

#### **CLASS**

- 1325. One 8" or 9" double crust peach or apricot pie
- 1326. One 8" or 9" double crust berry pie
- 1327. Two fruit-filled turnovers or empanadas
- 1328. One 8" or 9" double crust apple pie

# **CAKES (#07300)**

#### **CLASS**

- 1330. One 8" or 9" Round Yellow Cake, unfrosted
- 1331. White or Yellow Two Layer Cake with Butter Cream Frosting.
- 1332. Chocolate Two Layer Cake with Chocolate Butter Cream Frosting
- 1333. Sponge Cake unfrosted
- 1334. Angel Food Cake unfrosted
- 1335. Pound Cake unfrosted
- 1336. German Chocolate Cake
- 1337. Jelly Roll
- 1338. Apple Bundt Cake unfrosted

#### **CAKE DECORATING**

All entries must be real cakes (No forms or foam) and will be cut and tasted for judging

## **CAKE DECORATING UNIT 1-3 (#07301)**

• Units 1-3: Royal icing or Fondant cannot be used as a base frosting in these units.

#### **CLASS**

- 1340. Unit I One decorated single layer cake 8" or 9" round, square or 9"X13" using edible decorations, no decorator tips, character pans or cut up cakes.
- 1341. Unit II One decorated single layer cake using the writing, leaf and star tips.
- 1342. Unit III One decorated two-layered cake using 3-5 tips including the writing, leaf and star tips in decorating, a side border and demonstrate figure piping.

# CAKE DECORATING UNIT 4-6 (#07302)

- 1343. One decorated character cake which resembles the shape of a character or object made without cutting.
- 1344. Three (3) decorated cupcakes of a similar design or theme.
- 1345. Character or design using a single layer of cup cakes on one cake board no larger than 9"x13".
- 1346. One decorated cut-up cake using three different types of tips (frosting, edible materials including royal icing and fondant are allowed) (internal non -edible supports allowed, but must not show)

## **CAKE DECORATING UNIT 7-9 (#07303)**

#### **CLASS**

- 1347. One two-layer 8", 9" or 10" cake using a minimum of one flat surface flower, one flower made on a flat flower nail, one border and one side trim.
- 1348. One decorated two-layer 8", 9" or 10" round or square cake using fondant and gum paste decora tions as well as any skills from Units 3-7.
- 1349. One decorated two layer 8", 9" or 10" cake using string work and flower(s) made on a lily flower nail and border.

# CAKE DECORATING UNIT 10-12 (#07304) (SENIORS ONLY)

#### **CLASS**

- 1350. One decorated cake of three or more tiers of graduated sizes, using supports and separator plates. Pillars may be used, but are not required. A border is required.
- 1351. One molded or shaped object may be on a deco rated cake or an independent display in a case (no larger than 10") to protect the item from harm.
- 1352. One detailed notebook describing your cake decorating project including goals, plans, accomplishments, evaluation (Pg. 24-28) and photos.
- 1360. Self-determined advanced Baking exhibit include ing Self-determined Project Record Sheet 300.SD.1 (#07299)

# **DAIRY FOOD**

# MILK - UNIT I (# 07310)

#### **CLASS**

- 1400. Buttermilk Cornbread one 3" piece
- 1401. Three (3) Oatmeal Cookies
- 1402. Unit I Milk Exhibit (No actual food items will be accepted as an exhibit).

# <u>ICE CREAM - UNIT - II (# 07312)</u>

#### **CLASS**

- 1403. Granola Cookies (3)
- 1404. Unit II Ice Cream Exhibit (No actual food items will be accepted as an exhibit).

# **CHEESE - UNIT III (#07314)**

#### **CLASS**

- 1405. Cheese Sticks
- 1406. Unit III Cheese Exhibit (No actual food items will be accepted as an exhibit).
- 1407. Self-determined advanced Dairy exhibit include ing Self-determined Project Record Sheet 300.SD.1 (#07319)

#### **FOOD PRESERVATION**

# FREEZING (#07401)

#### **CLASS**

- 1500. Home Freezer Inventory Record (8 1/2" x 11") and completed pg. 34 of the Freezing project book.
- 1501. Menu Plan for three (3) meals, using frozen foods from your freezer inventory (81/2" x 11") and completed pg. 36 of the Freezing project book.

#### **DRYING**

- 1502. Poster to which two (2) samples of different dried fruits are attached. Each sample should be in a small zip-top plastic bag (for display purpose es only) and should contain approximately 1/4 cup of dried fruit. Label each fruit sample with drying method used and date prepared.
- 1503. Poster to which two (2) samples of different fruit or fruit/vegetable leathers are attached. Each sample should be in a small zip-top plastic bag (for display purposes only) and should contain a strip or square of fruit leather approximately 16 square inches (4"x4" or 2"x8"). Label each fruit leather with drying method used and date prepared.
- 1504. Poster to which two (2) samples of different dried vegetable are attached. Each sample should be in a small zip-top plastic bag (for dis play purposes only) and should contain approxi mately 1/4 cup of dried vegetables. Label each fruit sample with drying method used and date prepared.
- 1505. Poster to which two (2) samples of different dried herbs are attached. Each sample should be in a small zip-top plastic bag (for dis play purposes only) and should contain approxi mately 1/4 cup of dried herbs (leaves only, no stems, whole, chopped or crumbled). Label each herb sample with drying method used and date prepared.

## **BOILING WATER BATH CANNING (#07405)**

 All canning exhibits must be labeled with Name of Product, Date and Processing information. Recipes used must be the ones supplied by the project, make sure that processing times are adjusted for your altitude!
 \*Exception— you may use the recipe of your choice for any variety or jelly or jam and no sugar jam or jelly.

#### **CLASS**

1506. One (1) jar Pickle Relish

1507. One (1) jar Bread & Butter Pickles

1508. One (1) jar Fresh Pack Dill Pickles

1509. One (1) jar Tomatoes, in juice

1510. One (1) jar Tomato Salsa

1511. One (1) jar Peaches, Apricot Nectarines or Pears

1512. One (1) jar Berries

1513. One (1) jar Cherries

1514. One (1) jar Any variety jelly \*

1515. One (1) jar Any variety jam\*

1516. One (1) jar no sugar jam or jelly \*

## PRESSURE CANNING (#07407)

• All Canning exhibits must be labeled with Name of Product, Date and Processing information. Recipes used must be the ones supplied by the project, making sure that processing times are adjusted for your altitude!

#### **CLASS**

1517. One (1) jar Canned Green Beans

1518. One (1) jar Chile Peppers

1519. One (1) jar Corn, Whole Kernel

1520. One (1) jar Carrots

1521. One (1) jar Green Peas

1522. One (1) jar Spaghetti Sauce without Meat

1523. One (1) jar Dried Beans or Peas

#### **FOOD PRESERVATION SD**

#### **CLASS**

1530. Self-Determined advanced Food Preservation exhibit including Self-Determined Record Sheet 300.SD-1

# CONSUMER EDUCATION & HOME MANAGEMENT

# **HOUSING & INTERIOR DESIGN - UNIT I(#07501)**

#### **CLASS**

1600. Stenciled item

1601. Framed Fabric

1602. Simple Covered Can - Using self-adhesive paper and application techniques/directions as outlined in Project book.

1603. Advanced Covered Can - Using fabric or other covering and application techniques/directions as out lined in project book.

1604. Mini-Tack board

1605. Mounted Poster

1606. Covered Box

1607. Covered Brick Doorstop/Bookends

1608. Article for Living Room - with an 8 1/2"x11" sheet detailing techniques used, skills learned and pur pose of item.

1609. Article for Bedroom - with an 8"x11" sheet detail ing techniques used, skills learned ad purpose of item.

1610. Article for Kitchen - with an 8"x11" sheet detail ing techniques used, skills learned ad purpose of item.

1611. Article for Bathroom - with an 8"x11" sheet detail ing techniques used, skills learned ad purpose of item.

1612. Article for Specialty Room - with an 8"x11" sheet detailing techniques used, skills learned ad pur pose of item.

1613. Self-determined advanced Housing/Interior Design exhibit including Self-determined Project Record Sheet 300.SD-1 (#07509)

# **HELPFUL, HANDY HOME HOW 2'S (#07530)**

#### CLASS

1650. Helpful, Handy Home How 2's Poster

1651. Photo Journal of a Home Repair Project

1652. Self-determined advanced Helpful, Handy Home How 2's exhibit including Self-determined Project Record Sheet 300.SD-1 (#07530)

## **CONSUMER EDUCATION**

#### **CLASS**

1700. Consumer Savvy Level I Exhibit (#07551)

1701. Consumer Savvy Level II Exhibit (#07552)

1702. Consumer Savvy Level III Exhibit (#07553)

1703. Self-determined advanced Home Management & Consumer Education exhibit including Self-Determined Project Record Sheet 300.SD.1 (#07559)

## **ARTS & CRAFTS**

# ARTS (#07659)

#### **CLASS**

1800. Self-determined advanced Arts exhibit including Self-determined Record Sheet 300.SD.1

\* items such as paintings, sketches, sculpture, etc.

# **CRAFTS (#07659)**

#### **CLASS**

1801. Self-determined advanced Crafts exhibit including Self-determined record sheet 300.SD.1

\* Other handmade craft items not appropriate in any other category.

# **HOBBY CRAFTS (#07659)**

#### **CLASS**

1802. Self-determined advanced Hobby Crafts exhibit including Self-determined record sheet 300.SD.1

# **FAMILY LIFE**

# **UNDERSTANDING PRESCHOOL CHILDREN (#07601)**

#### **CLASS**

- 1900. Poster showing safe and unsafe toys for young children.
- 1901. Poster showing what member learned about young children.

#### **GENERATION CELEBRATION (#07603)**

#### **CLASS**

- 1902. Photo poster of an experience with an older friend
- 1903. Story told by an older person, recorded or written with illustrations by a 4-H member.
- 1904. Completed project workbook

## **BABYSITTING BASICS (#07602)**

- 1905. Babysitting Resume
- 1906. Babysitting Advertising Flyer
- 1907. Babysitting Exhibit
- 1908. Self-Determined advanced Family Life exhibit including Self-determined Record Sheet 300.SD-1 (#07609)



# NOTES:

# NOTES:



The Taos Soil & Water Conservation
District Board of Supervisors and Staff
would like to congratulate all the
Taos County Fair
participants and winners!

Good luck 4-H Members!

Maureen Johnson - Chairman Stephen Trujillo - Vice Chairman George Long - Secretary/Treasurer Dennis Cruz - Member Andy Martinez - Member Lloyd Archuleta - Member Mary Lane Leslie - Member

Peter Vigil - District Manager
Charlotte Martinez - Office Manager
Tanya Duncan - Finance Manager
W. Bruce Trujillo - CAD Design Tech.
Manuel Gutierrez - Field Service Tech.
Grace Powell - Conservation Program Specialist

220 Chamisa Road, Taos NM 87571 Tel. (575) 751-0584

Assisting Taos County landowners with natural resource conservation since 1941!

# 2023

# **Taos County Fair**

# **Board of Directors**

Julie Kay Romero	President
Denise Lawrence	Vice President
Cherry Montano	Secretary
Sweetpine Drake	Treasurer
Doris Baca	Member
Joe Baca	Member
Raymond Baca	Member
Mercella Cordova	Member
Trudy Drake	Member
Amanda Lefthand	Member
Christina Wilder	Member

# **Ex-Officio Members**

Remington Drake - Taos County 4-H Council President Alexis Rosales - Taos County 4-H Council Vice President

# TAOS COUNTY EXTENSION OFFICE

Will Jaremko-Wright - Taos County Extension Agent Monica Gonzales-Wilder - 4-H Program Asst. SueAnn Vigil - Administrative Assistant, Assoc. II



# 2023 Taos County Fair Book

# & Department Sponsors

A Storage Place

ABM Gonzales Enterprises

A/M Boer Goats

Cid's Food Market

Cisneros Family

Compton Construction

Denise Lawrence

Driskell Family

Hargis James

Harrison James

Healy Foundation

Jake & Jolton LaFore

Julie Kay Vigil-Romero & Family

**KTAOS** 

MLazy EBoer Goats/Drake Family

Marcia Gonzales

Matthew Drake - Earthmoving

Mercella Cordova

Mr. G's Electric

Randall Lumber and Hardware

Rosales Excavation

Taos Adobe Quilting

Taos County Farm &

Livestock Bureau

Taos County Sheriff's Posse

Taos Eyewear

Taos Mountain Casino

Taos Soil & Water Conv. District

The Cellar

The Enchanted Florist

The Plumbers

Triple R Excavation

Upper Ranchitos Excavation



Thank You to all our Sponsors for Supporting the 2023 Taos County Fair!!!

GOOD LUCK TO ALL PARTICIPANTS!!!
MAY YOU ALL ENJOY THE

**2023** TAOS COUNTY FAIR!!!